## Supplementary material to

## ROCKFALL IN OPEN PIT MINES: MANAGEMENT OF THE PIT GEOMETRY AND PROTECTION MEASURES DESIGN

Maddalena Marchelli, Daniele Peila, Anna Giacomini

## SM-1 Design charts

The appendix reports the design charts. To help the reader, the reference to each design chart is reported in Table 1.

Table 1: Design charts.

		Ü
$R_{n,m}$	$R_{t,m}$	Figures
0.30	0.35	Figures SM-1 and SM-2
0.30	0.55	Figures SM-3 and SM-4
0.30	0.75	Figures SM-5 and SM-6
0.30	0.85	Figures SM-7 and SM-8
0.40	0.35	Figures SM-9 and SM-10
0.40	0.55	Figures SM-11 and SM-12
0.40	0.75	Figures SM-13 and SM-14
0.40	0.85	Figures SM-15 and SM-16
0.50	0.35	Figures SM-17 and SM-18
0.50	0.55	Figures SM-19 and SM-20
0.50	0.75	Figures SM-21 and SM-22
0.50	0.85	Figures SM-23 and SM-24

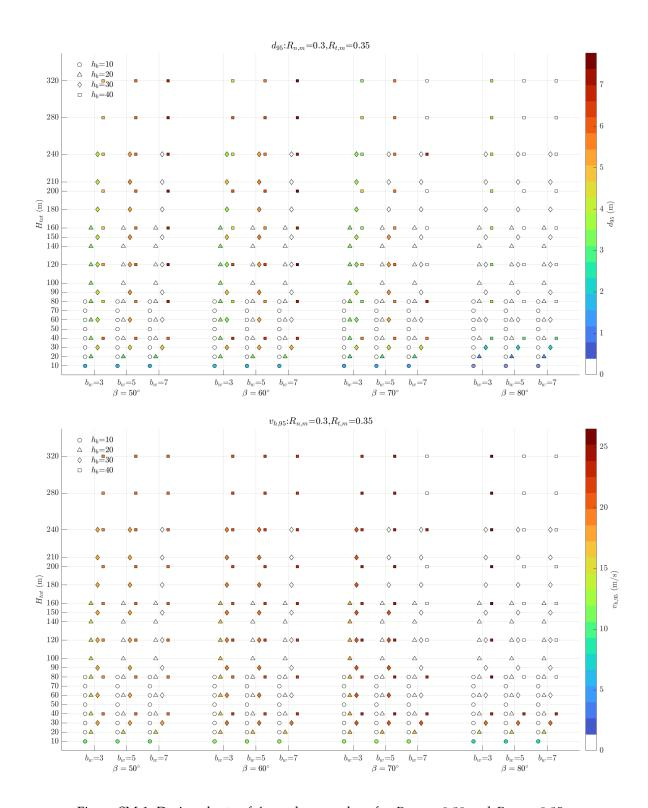


Figure SM-1: Design charts of  $d_{95}$  and  $v_{h,95}$  values for  $R_{n,m}=0.30$  and  $R_{t,m}=0.35$ .

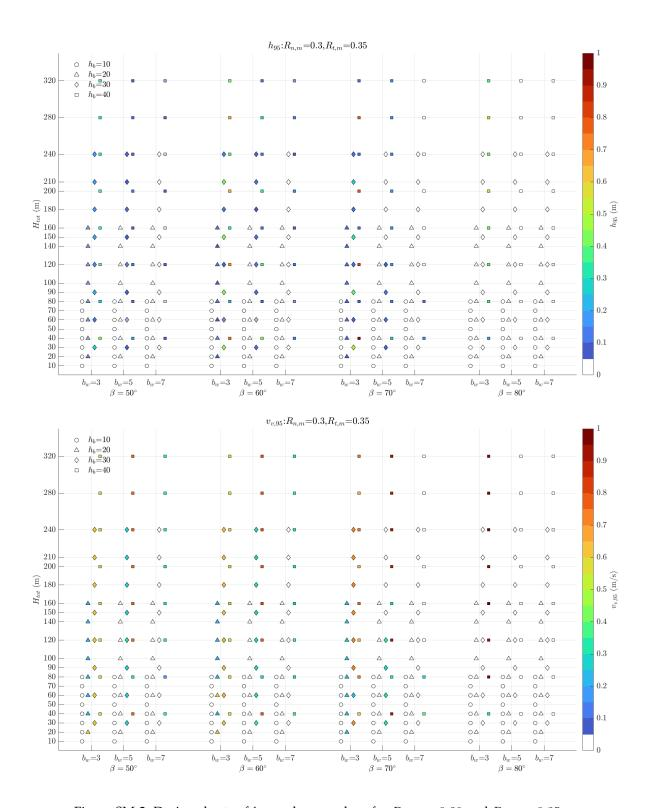


Figure SM-2: Design charts of  $h_{95}$  and  $v_{v,95}$  values for  $R_{n,m}=0.30$  and  $R_{t,m}=0.35$ .

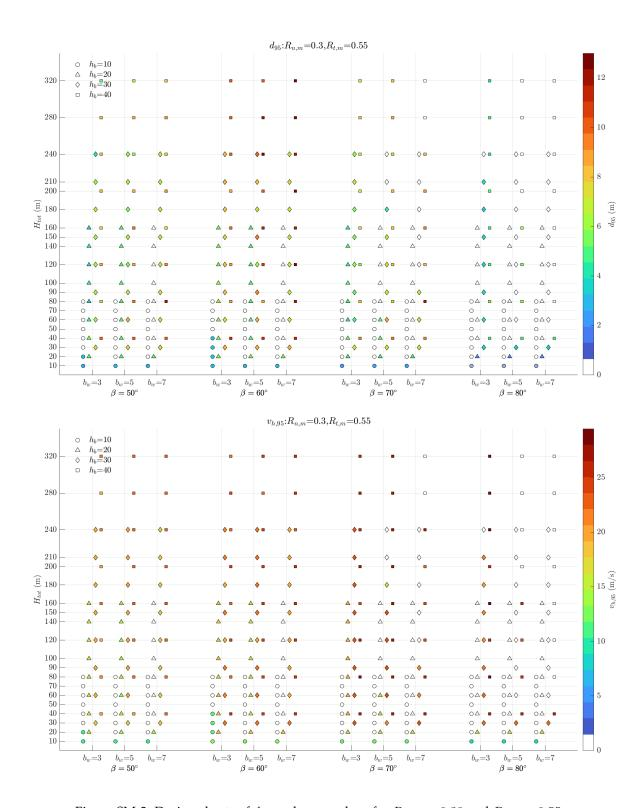


Figure SM-3: Design charts of  $d_{95}$  and  $v_{h,95}$  values for  $R_{n,m}=0.30$  and  $R_{t,m}=0.55$ .

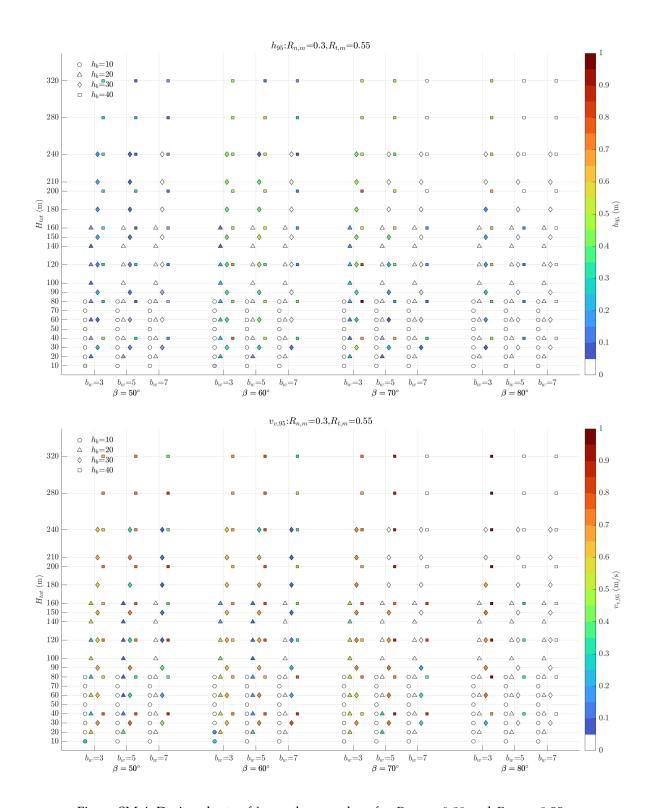


Figure SM-4: Design charts of  $h_{95}$  and  $v_{v,95}$  values for  $R_{n,m}=0.30$  and  $R_{t,m}=0.55$ .

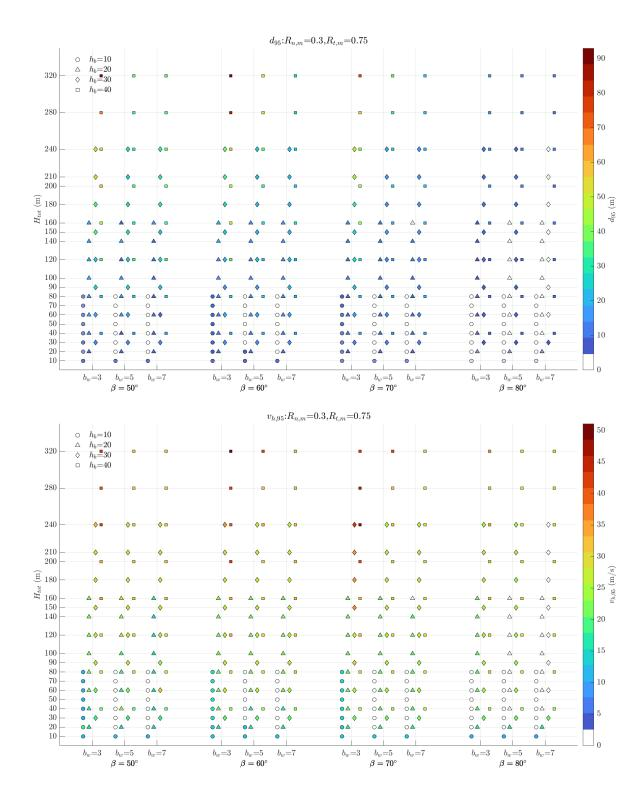


Figure SM-5: Design charts of  $d_{95}$  and  $v_{h,95}$  values for  $R_{n,m}=0.30$  and  $R_{t,m}=0.75$ .

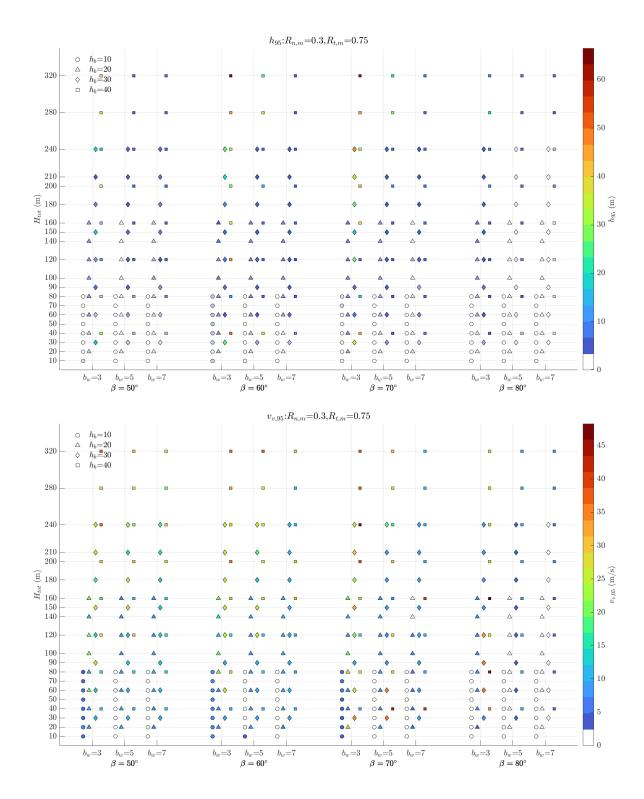


Figure SM-6: Design charts of  $h_{95}$  and  $v_{v,95}$  values for  $R_{n,m}=0.30$  and  $R_{t,m}=0.75$ .

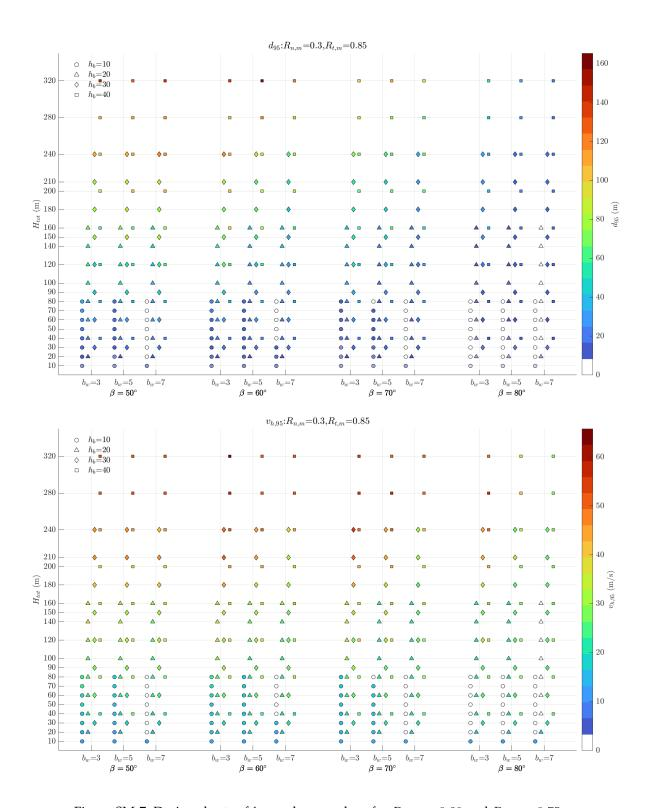


Figure SM-7: Design charts of  $h_{95}$  and  $v_{v,95}$  values for  $R_{n,m}=0.30$  and  $R_{t,m}=0.75$ .

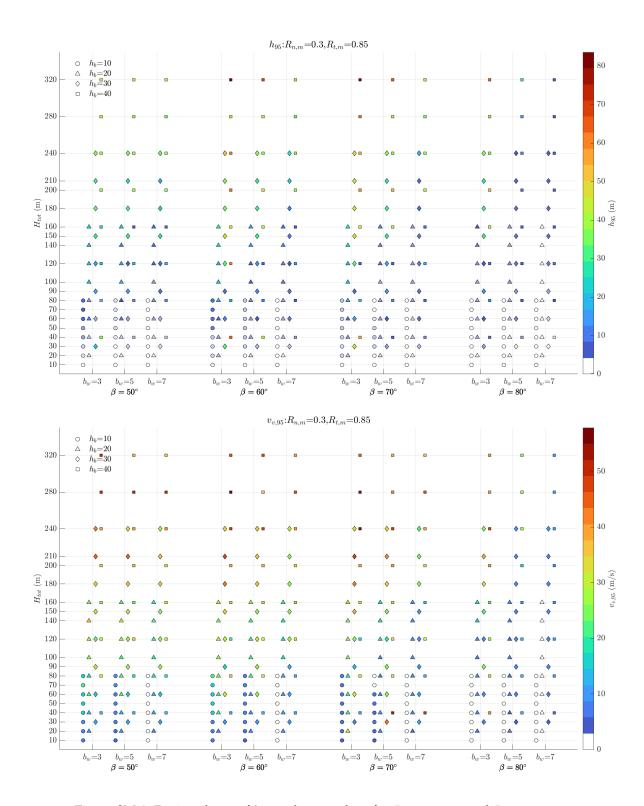


Figure SM-8: Design charts of  $h_{95}$  and  $v_{v,95}$  values for  $R_{n,m}=0.30$  and  $R_{t,m}=0.75$ .

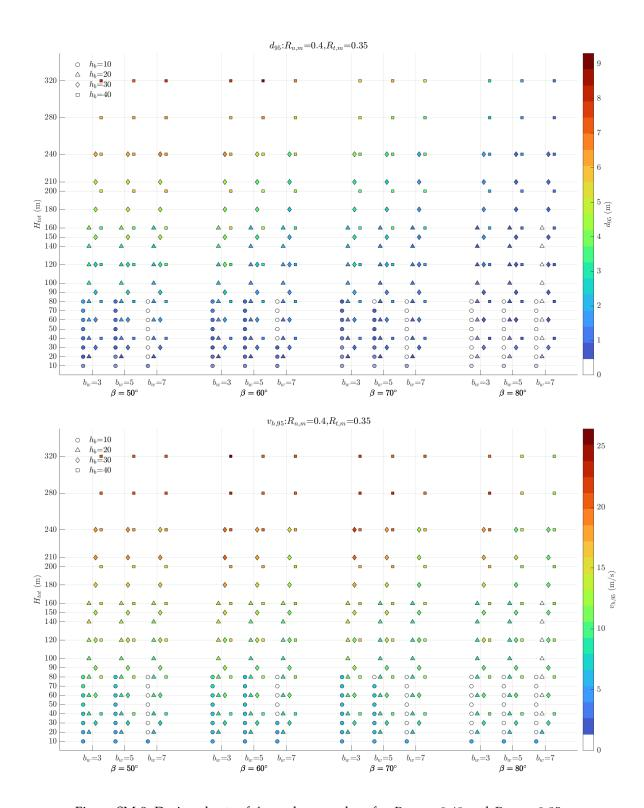


Figure SM-9: Design charts of  $d_{95}$  and  $v_{h,95}$  values for  $R_{n,m}=0.40$  and  $R_{t,m}=0.35$ .

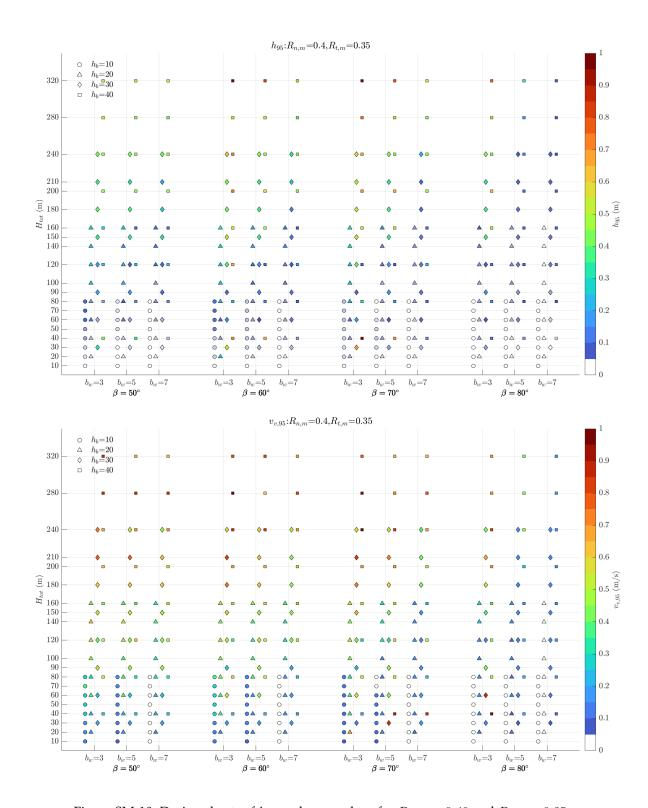


Figure SM-10: Design charts of  $h_{95}$  and  $v_{v,95}$  values for  $R_{n,m}=0.40$  and  $R_{t,m}=0.35$ .

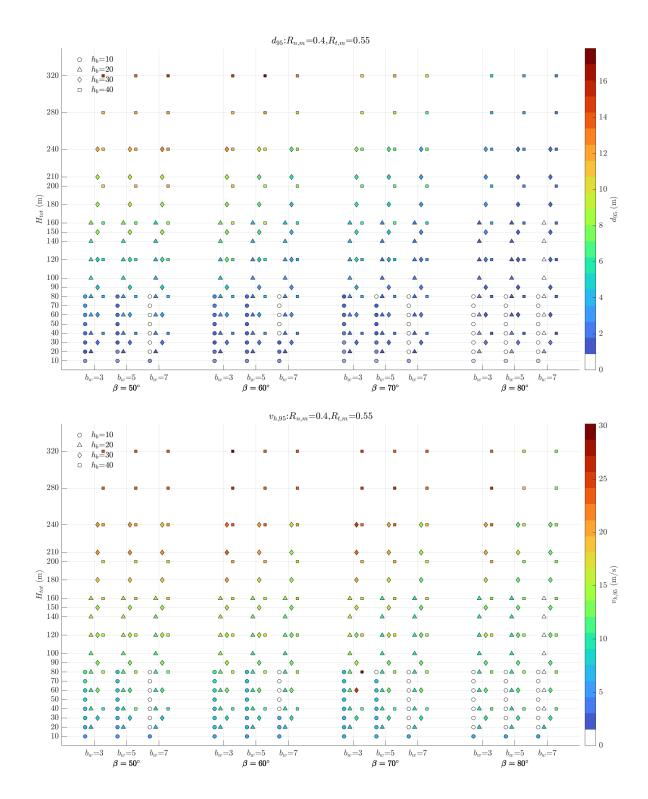


Figure SM-11: Design charts of  $d_{95}$  and  $v_{h,95}$  values for  $R_{n,m}=0.40$  and  $R_{t,m}=0.55$ .

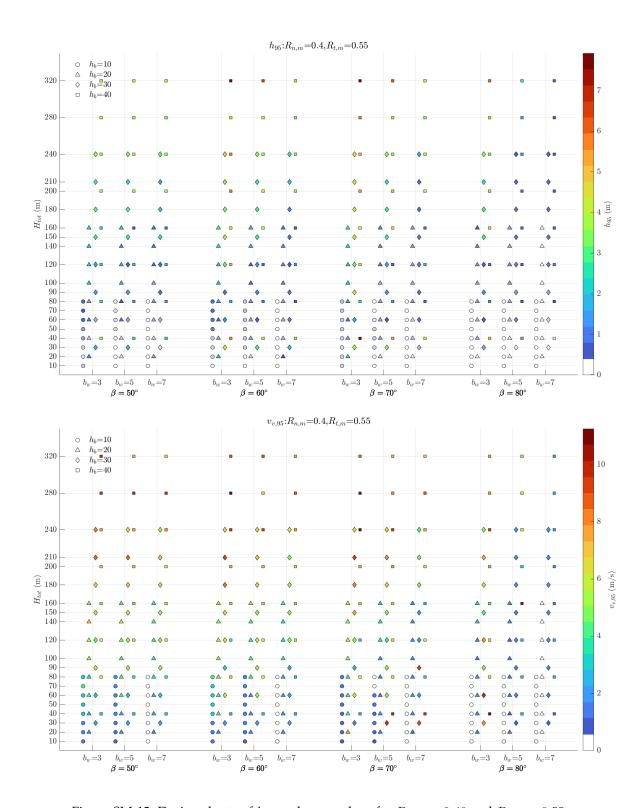


Figure SM-12: Design charts of  $h_{95}$  and  $v_{v,95}$  values for  $R_{n,m}=0.40$  and  $R_{t,m}=0.55$ .

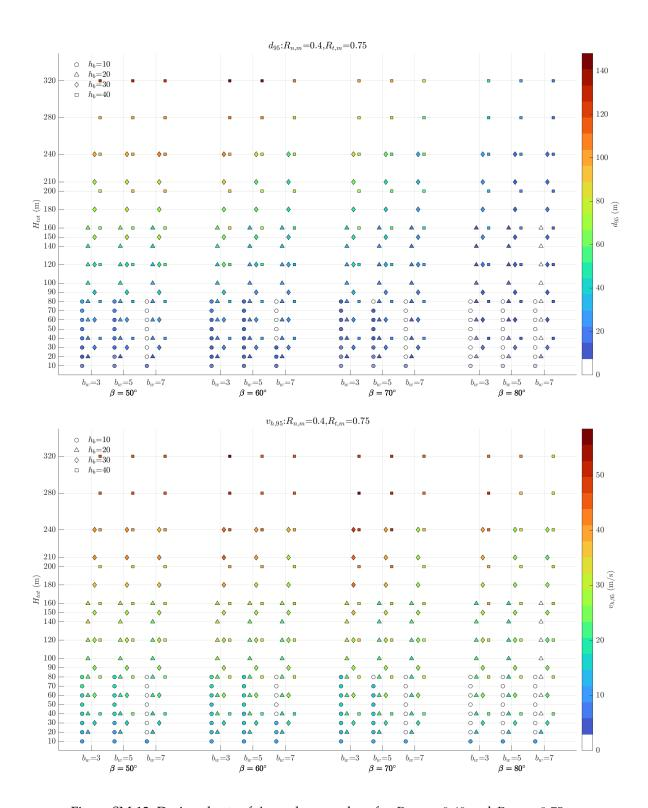


Figure SM-13: Design charts of  $d_{95}$  and  $v_{h,95}$  values for  $R_{n,m}=0.40$  and  $R_{t,m}=0.75$ .

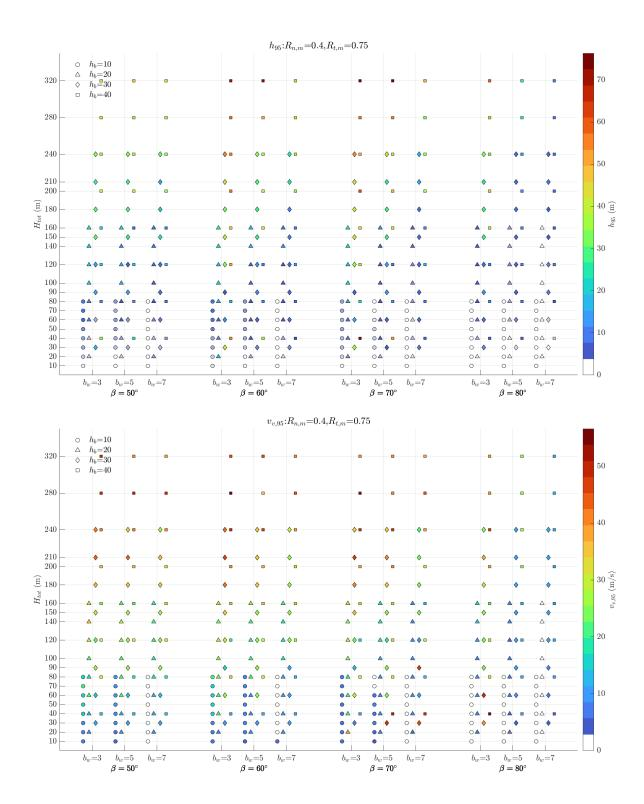


Figure SM-14: Design charts of  $h_{95}$  and  $v_{v,95}$  values for  $R_{n,m}=0.40$  and  $R_{t,m}=0.75$ .

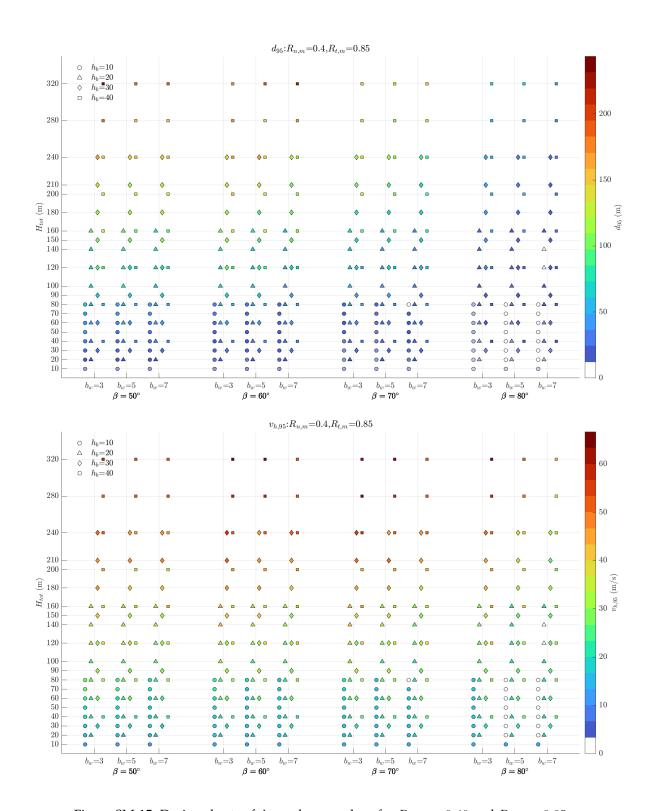


Figure SM-15: Design charts of  $d_{95}$  and  $v_{h,95}$  values for  $R_{n,m}=0.40$  and  $R_{t,m}=0.85$ .

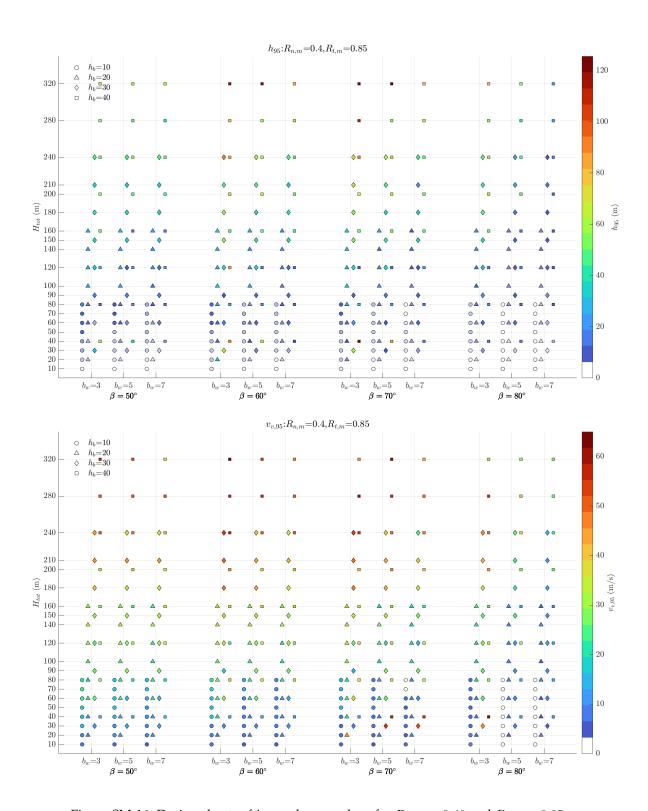


Figure SM-16: Design charts of  $h_{95}$  and  $v_{v,95}$  values for  $R_{n,m}=0.40$  and  $R_{t,m}=0.85$ .

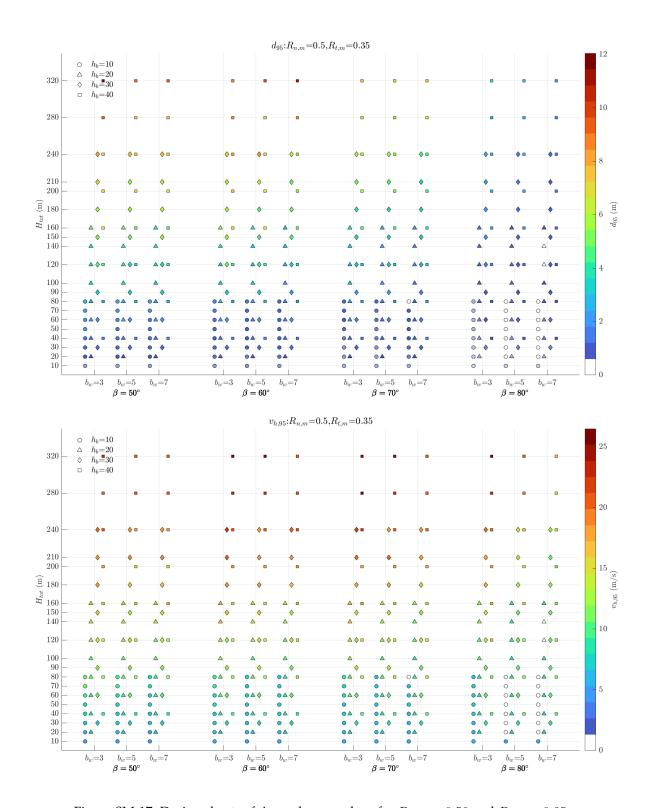


Figure SM-17: Design charts of  $d_{95}$  and  $v_{h,95}$  values for  $R_{n,m}=0.50$  and  $R_{t,m}=0.35$ .

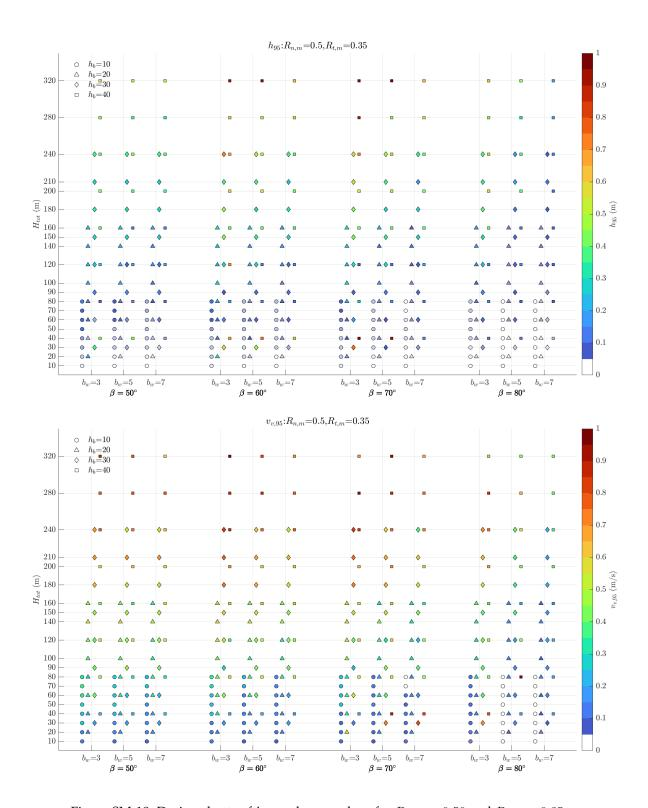


Figure SM-18: Design charts of  $h_{95}$  and  $v_{v,95}$  values for  $R_{n,m}=0.50$  and  $R_{t,m}=0.35$ .

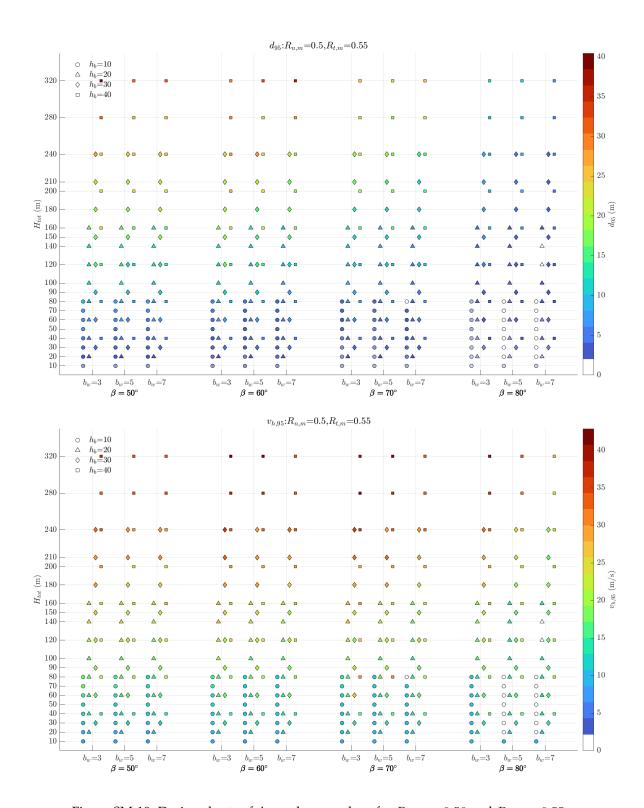


Figure SM-19: Design charts of  $d_{95}$  and  $v_{h,95}$  values for  $R_{n,m}=0.50$  and  $R_{t,m}=0.55$ .

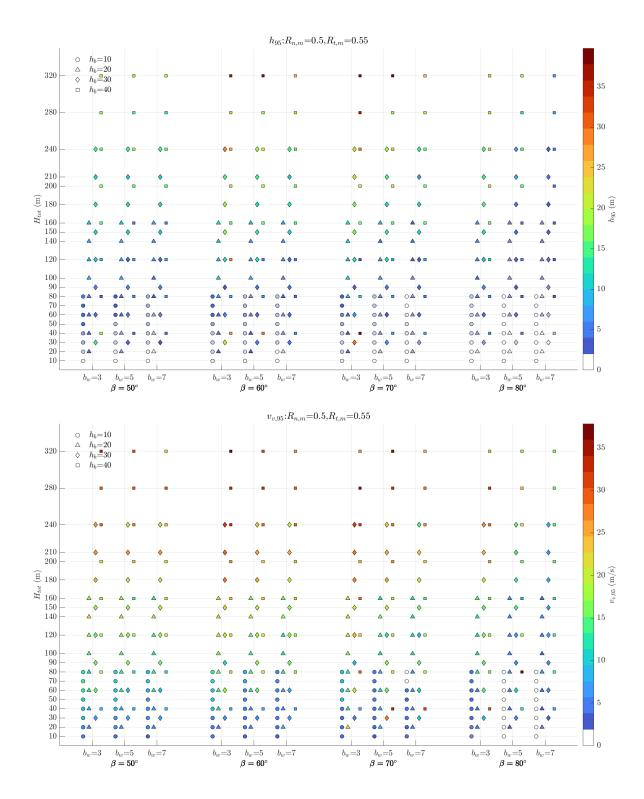


Figure SM-20: Design charts of  $h_{95}$  and  $v_{v,95}$  values for  $R_{n,m}=0.50$  and  $R_{t,m}=0.55$ .

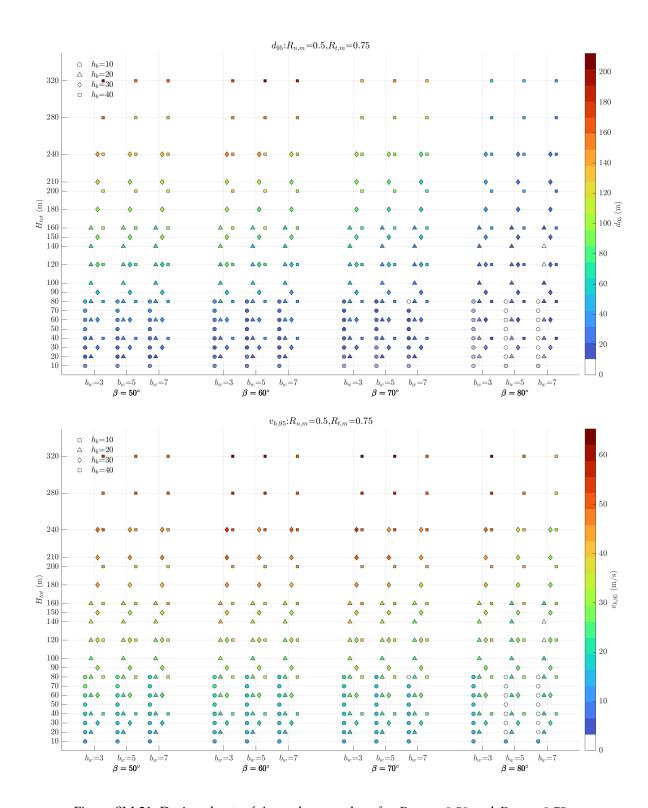


Figure SM-21: Design charts of  $d_{95}$  and  $v_{h,95}$  values for  $R_{n,m}=0.50$  and  $R_{t,m}=0.75$ .

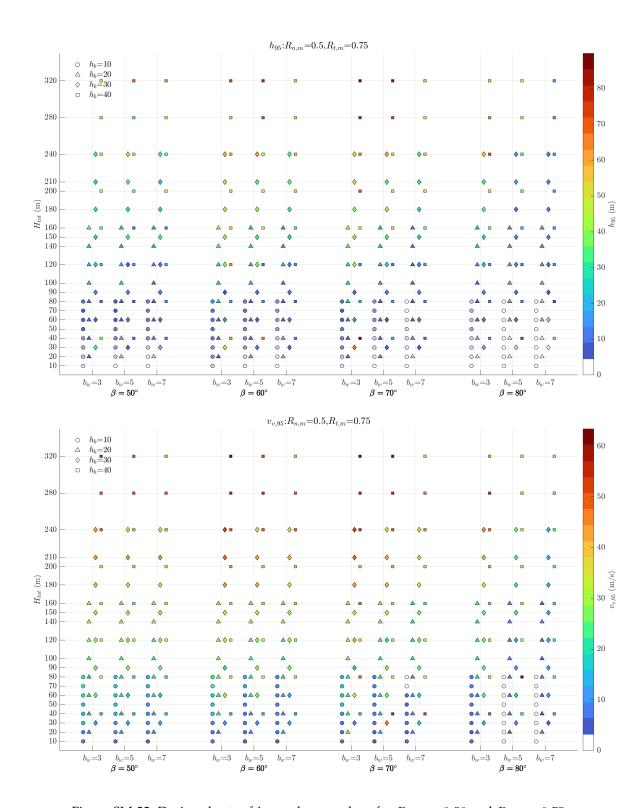


Figure SM-22: Design charts of  $h_{95}$  and  $v_{v,95}$  values for  $R_{n,m}=0.50$  and  $R_{t,m}=0.75$ .

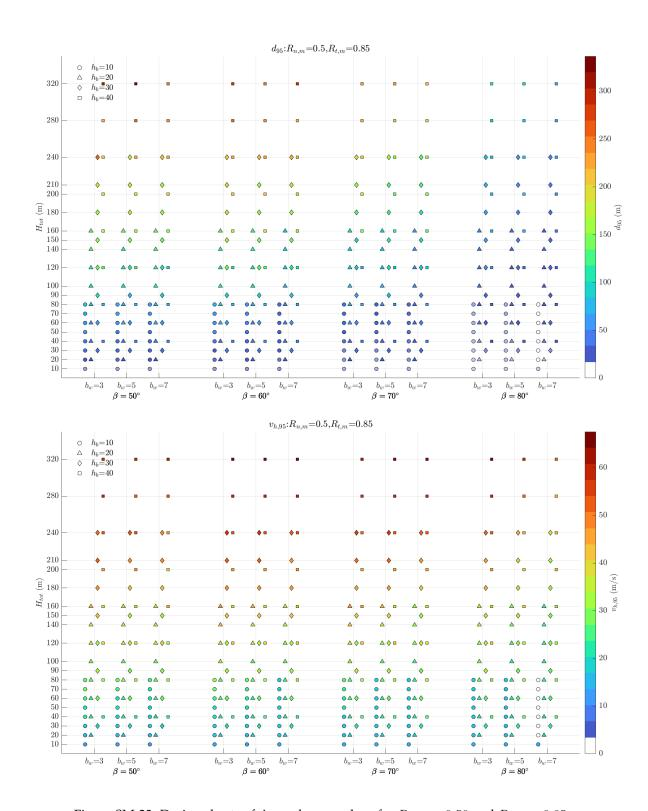


Figure SM-23: Design charts of  $d_{95}$  and  $v_{h,95}$  values for  $R_{n,m}=0.50$  and  $R_{t,m}=0.85$ .

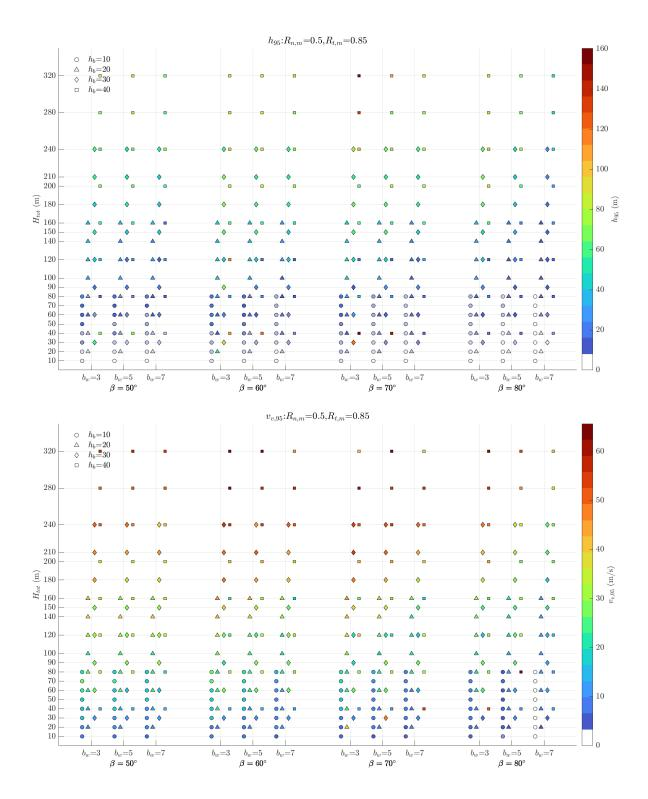


Figure SM-24: Design charts of  $h_{95}$  and  $v_{v,95}$  values for  $R_{n,m}=0.50$  and  $R_{t,m}=0.85$ .