

# Electrophoretic deposition of bilayer composite films based on CoFe<sub>2</sub>O<sub>4</sub> and Nb-doped PZT



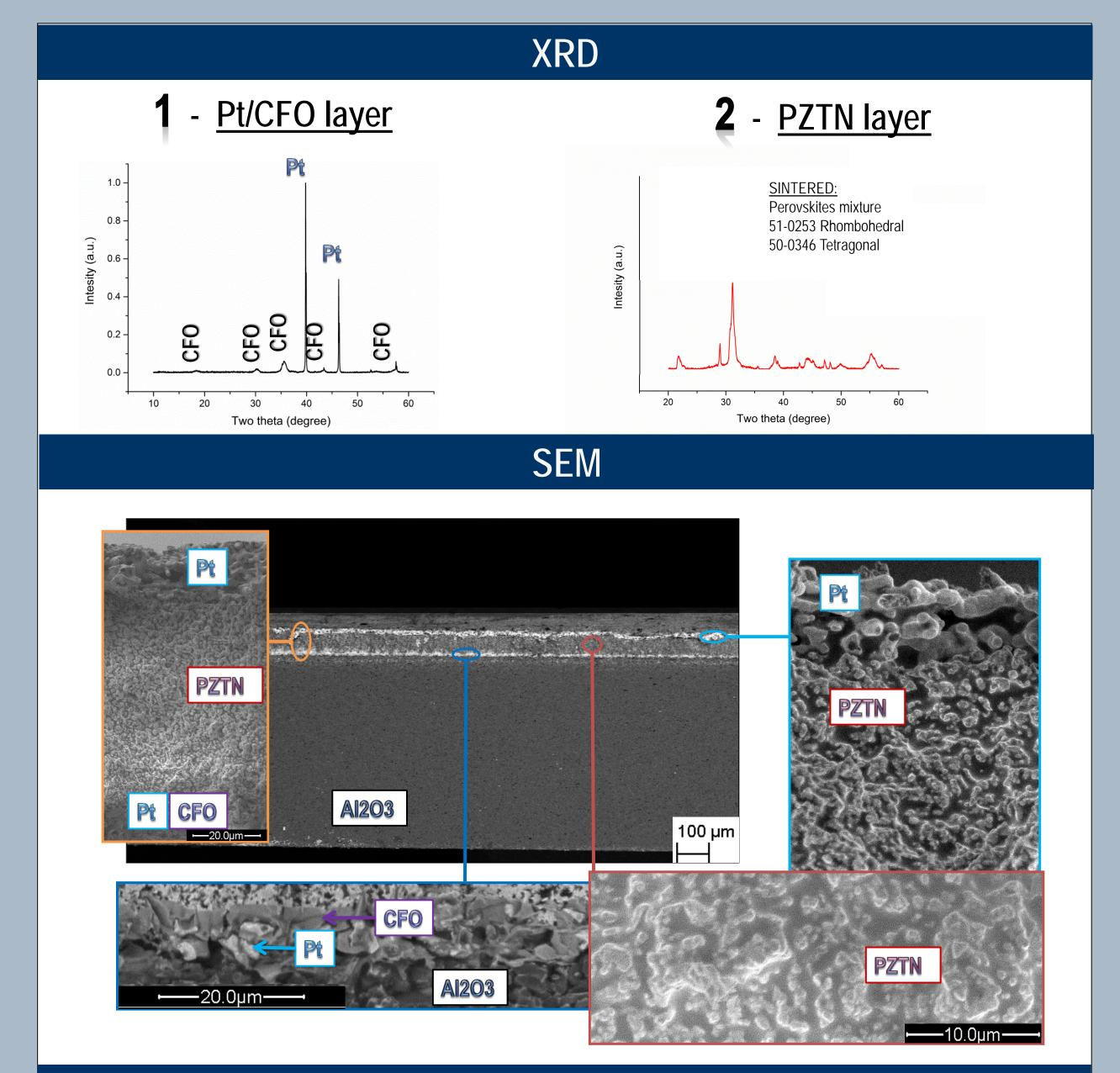
P Galizia<sup>1</sup>, IV Ciuchi<sup>1</sup>, F Albertini<sup>2</sup>, F Casoli<sup>2</sup>, D Gardini<sup>1</sup>, C Baldisserri<sup>1</sup>, Carmen Galassi<sup>1</sup>

<sup>1</sup> CNR-ISTEC, Via Granarolo, 64, 48018 Faenza (Italy) <sup>2</sup> CNR-IMEM, Via delle Scienze, 37, 43100 Parma (Italy)

### Abstract

The magnetoelectric (ME) composites with piezoelectric and magnetostrictive material are of interest in the smart manufacturing and mechatronics fields as actuators/transducers, sensors, antennas, filters, non-volatile memories, etc. Spinel cobalt ferrite (CFO), a highly magnetostrictive material and niobium-doped lead zirconate titanate (PZTN), a piezoelectric perovskite phase are chosen as constituent phases for ME composite. The production process is designed in order to avoid the chemical reaction between the piezoelectric and magnetostrictive materials, to prevent the formation of percolation chains of the magnetostrictive phase, and to maximize the mechanical coupling at the interface between the two phases. In this view, the electrophoretic deposition (EPD) is a low cost and flexible technique to shape nanoparticles into multilayered heterostructures. The combination of different materials by EPD, showing promising ME coupling, can be regarded as a useful, preliminary approach in the search of novel ME materials for many applications, potentially with great industrial and technological benefits.

In this work, composite bilayer CFO/PZTN thick films were deposited on platinum



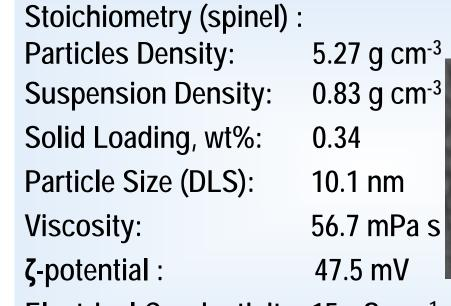
coated alumina by EPD from ethanol-based colloidal suspensions. Good adhesion and compaction of the green film were achieved by optimization of deposition voltage and time, and high density of the film and minimized interphase reactions occurred after sintering. The chemical activity between the two layers was controlled through the batches composition and it could lead to the synthesis of complex engineered structures. The deposited volume, the mixing of dielectric and magnetic phases and the density and ordering of the films have been verified by electron scanning microscopy after heat treatment. The ferroelectric, piezoelectric and magnetic properties were tested on the sintered films.

#### Suspensions

- Cobalt Ferrite [1-3]

Cobalt Acetate Iron Acetate DEG - Ethanol

- Solubilisation at 110°C for 1 h
- Heating to 180°C (2°C/min)
- 3h at 180°C •Air cooling to RT

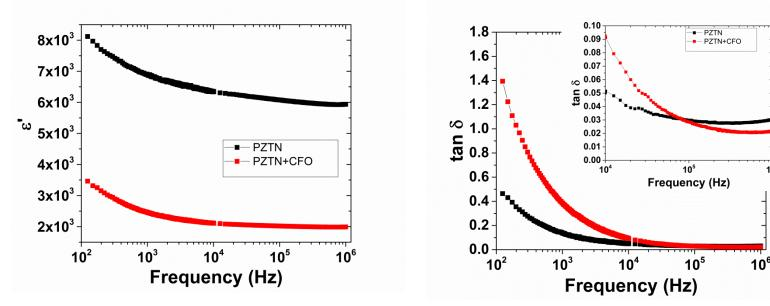


- Electrical Conductivity: 15 µS cm<sup>-1</sup>
  - Diluition in ethanol
- **2** Lead zirconate titanate [4, 5]

PZTN powders

Nominal stoichiometry (perovskite) :  $Pb_{0.988}(Zr_{0.52}Ti_{0.48})_{0.976}Nb_{0.024}O_3$ 

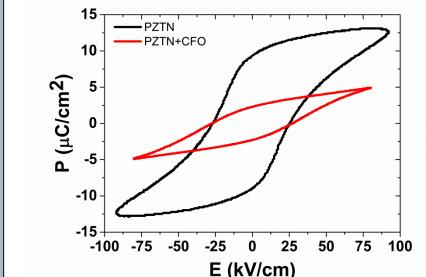
#### **Dielectric characterization**



— Single Layer [PZTN]

- Bilayer [PZTN] [CFO]

These values for the single layer PZTN are comparable to those obtained for Nb doped PZT bulk material. The CFO layer shows a detrimental effect on permittivity and losses, as expected from the mixing rule.



Hysteresis loop confirms the *ferroelectric properties*.

The observed distortion is probably associated with conductivity effects caused by the presence of the CFO magnetic phase.



Ball milling and stirring

~ 8 g cm<sup>-3</sup> Particles Density: 0.91 g cm<sup>-3</sup> **Suspension Density:** Solid Loading, wt%: 15.0 Particle Size (DLS): 185 nm Viscosity: 1.08 mPa s **ζ**-potential : 15.6 mV

CoFe<sub>2</sub>O<sub>4</sub>

100 nm


Electrical Conductivity: 2 µS cm<sup>-1</sup>

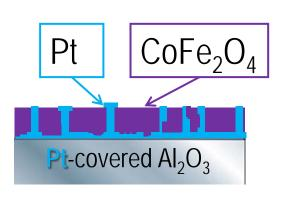
# **ElectroPhoretic Deposition** [6]

EPD tests were performed in a plane-parallel cell geometry (1 cm electrodes spacing) and setting cathodic modality with constant DC potential up to 60 V vs. a 20 cm<sup>2</sup> SS secondary electrode.

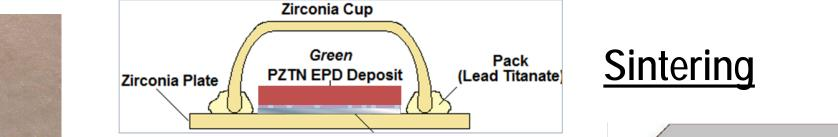
# First **EPD-CFO** film on Pt-coated alumina:

CFO suspension was deposited at 50 V x 100 s. After drying the sample was fired at 500 °C x 15 min.

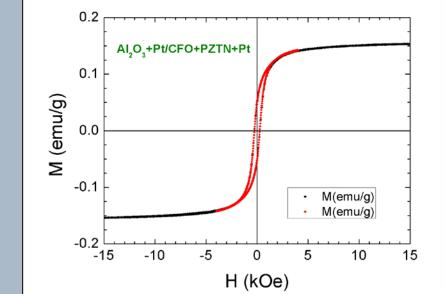




2 Second EPD-PZTN film on first EPD-CFO layer: PZTN suspension was deposited under 60 V x 15 s. After drying the sample was sintered at 900 °C x 30 min.



### Magnetic characterization



Hysteresis loop confirms the *ferromagnetic properties*.

While the high coercive field is in agreement with the hard behaviour of the cobalt ferrite

# Conclusions

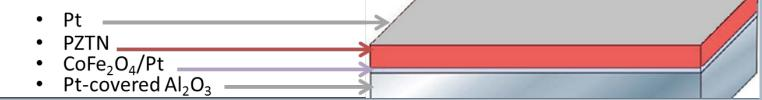
- Magnetoelectric composite bilayer films based on spinel cobalt ferrite and perovskite Nb doped PZT was produced by electrophoretic deposition
- The microstructure analysis was performed by SEM/EDS and XRD
- The electrical and magnetic characterization confirm a good quality of the piezoelectric and magnetic phases, respectively
- Future work is going to develop the coupling between magnetic and lacksquareelectric ordering

#### References

[1] G. Baldi et al., J. Magn Magn Mater 311 (2007) 10-16 [2] D. Gardini et al., J Nanosci Nanotechnol 8 (2008) 1979-1988 [3] C. Baldisserri et al. Key Eng Mat, 507 (2012) 85-88 [4] C. Baldisserri et al. Sensor Actuat A-Phys 174 (2012) 123-132 [5] C. Galassi et al. J Eur Ceram Soc, 17 (1997) 367–371



Green



#### [6] P. Galizia et al. J Eur Ceram Soc, 36 (2016) 373–380



#### www.PosterPresentation