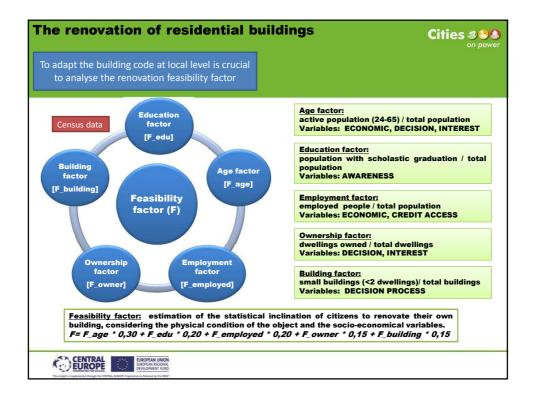
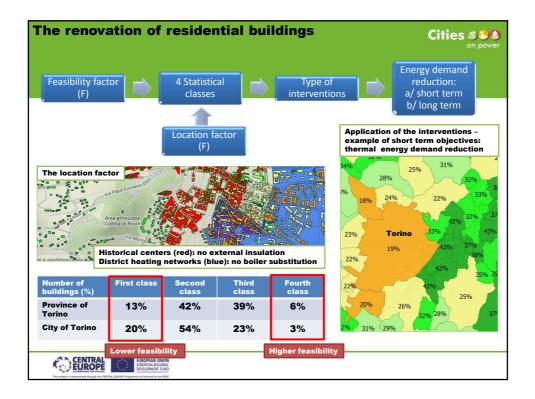
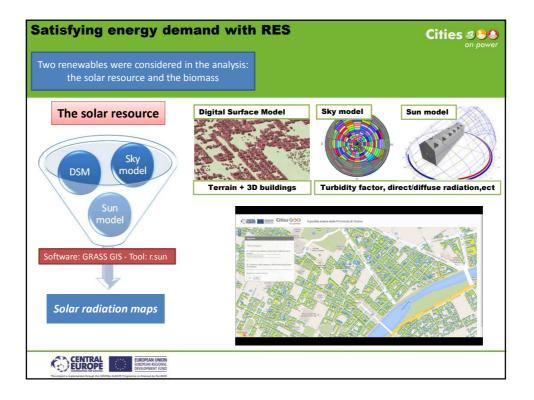


2







Satisfying energy demand with RES					Cities 399	
The biomass resource	RES po	tential	s			
Thermal energy demand in residential buildings Number and capacity of installed devices	Municipalities	Municipalities		Pecetto T.	Nichelino	Pianezza
	Inhabitants 2	Inhabitants 2011		3.867	48.011	14.006
	Buildings (A)	Buildings (A)		1.033	2.936	2.503
	Apartments (Apartments (B)		1.775	20.352	7.050
	Typology (B/A	Typology (B/A)		1,7	6,9	2,8
	Potentials	PV	0,22	2,60	0,26	0,51
	[MWh] -	ST	0,22*	0,21*	0,21*	0,18*
estimation Market	Per capita values	Biom	0,15	3,40	0,42	1,40
evolution	consumption	Electric/thermal consumption from RES (max. %)		60%	15%	27%
Efficiency of devices	* Fixed value for	or the ST	technology	/ Residua	l roof spac	e for PV
CONCERNING INFORMATION						

