POLITECNICO DI TORINO Repository ISTITUZIONALE

The Impact of Collisions on Heat Transfer in a Particle-Laden Shearless Turbulent Flow

Original The Impact of Collisions on Heat Transfer in a Particle-Laden Shearless Turbulent Flow / ZANDI POUR, HAMID REZA; Iovieno, Michele In: JOURNAL OF FLUID FLOW, HEAT AND MASS TRANSFER ISSN 2368-6111 ELETTRONICO 10:(2023), pp. 140-149. [10.11159/jffhmt.2023.018]
Availability: This version is available at: 11583/2983660 since: 2023-11-07T20:46:37Z
Publisher: Avestia
Published DOI:10.11159/jffhmt.2023.018
Terms of use:
This article is made available under terms and conditions as specified in the corresponding bibliographic description in the repository
Publisher copyright

(Article begins on next page)

Avestia Publishing

Journal of Fluid Flow, Heat and Mass Transfer (JFFHMT)

Volume:10, Year 2023 ISSN: 2368-6111

DOI: 10.11159/jffhmt.2023.018

The Impact of Collisions on Heat Transfer in a Particle-Laden Shearless Turbulent Flow

Hamid Reza Zandi Pour¹, Michele Iovieno¹

¹Politecnico di Torino, Dipartimento di Ingegneria Meccanica e Aerospaziale Corso Duca degli Abruzzi 24, 10129 Torino, Italy hamid.zandipour@polito.it; michele.iovieno@polito.it

Abstract - In this research, we undertake an investigation of a turbulent flow seeded with heavy inertial particles, employing Eulerian-Lagrangian point-particle direct numerical simulations in the two-way coupling regime. The primary objective of our investigation is to assess the influence of inter-particle collisions on heat transfer within the time-evolving thermal mixing layer that develops between two regions with distinct temperatures in a homogeneous and isotropic turbulent flow. Our findings encompass a range of Stokes numbers spanning from 0.2 to 3, while maintaining a thermal Stokes number to Stokes number ratio of 4.43, at a Taylor microscale Reynolds number up to 124. Our results reveal that particle collisions tend to diminish the correlation between particle temperature and velocity, consequently leading to a marginal reduction in the average heat transfer when compared to a collisionless regime at higher Stokes numbers.

Keywords: Heat transfer, Particle-laden flow, Turbulent mixing, Inter-particle collisions.

© Copyright 2023 Authors - This is an Open Access article published under the Creative Commons Attribution License terms (http://creativecommons.org/licenses/by/3.0). Unrestricted use, distribution, and reproduction in any medium are permitted, provided the original work is properly cited.

1. Introduction

Numerous natural and industrial phenomena contain a turbulent flow whose dynamical and thermal evolution is highly coupled with the solid particles that are carried by the flow. Such complex flow regime can be seen in chemical processes, pollutant dispersion in atmosphere, particle transport systems, clouds, plumes, industrial separators, cyclones and sediment transport systems. Therefore, the ubiquity of this peculiar flow has made it an active area of research in many various applications and it has been under numerical and experi-

mental investigation for decades. On the other hand, particleparticle collisions play a significant role in particulate turbulent flows even in relatively diluted suspensions. The effect of collision has been under investigation since the state-of-theart work of Saffman [1]. For instance, collisions between water droplets in clouds are a necessary condition for precipitation formation from cloud droplets and ice crystals, while, particle-particle collisions have a profound impact on the onset and evolution of sandstorms [2]. In these processes, the background turbulence of the carrier flow favors inter-particle collisions. The mechanisms of the collision rate enhancement by background turbulence have only become clear in the past few years, and the underlying physics is currently qualitatively well understood, although quantifying the rate of small particles collisions suspended in a turbulent flow may require more advancement. As a pioneering work on the collision effect in particle-laden turbulent flows, Saffman et al., developed the theory of collision of water droplet in cloud physics and they could formulate the droplet collision rates for identical small low-inertial droplets in terms of droplet dimension and turbulence characteristics (the rate of turbulent kinetic energy dissipation and the kinematic viscosity of fluid). Their findings suggested that the collision frequency of the small droplet suspended in clouds is independent of droplet properties [1]. However, in the subsequent works like the work of Sundaram et al., it was found that droplet properties also influence the collision rate. The results of Sundaram et al., showed that particle parameters such as particle response time, number density and size can impact collision frequency as well as background turbulence. They showed the significant dependency of the collision rate on the droplet Stokes number [3]. There have also been detailed theoretical investigations of the collision rate, a particularly effective description of the collisionrate enhancement in terms of a stochastic model for the prob-

Date Received: 2023-08-20 Date Revised: 2023-10-05 Date Accepted: 2023-10-25 Date Published: 2023-11-07

ability distribution function (pdf) of pairs of particles has been proposed by Zaichik et al. [7]. They have studied collision rate enhancement resulting from two different mechanisms for high and low inertial particles. Recently, the effect of particle high inertia on collision rate which is understood as sling effect has been studied by [8, 9, 10]. This effect at high particle inertia can cause finite time singularities in particle velocity tensor leading to a multi-valued particle velocity. As a results of this effect, collision rate can be increased due to the particle trajectories crossing at high Stokes number. Despite the numerous experimental works which have been done on single-phase turbulent flows, very little experimental investigations exist concerning particle-laden flow and collisions of suspended particles, primarily due to the difficulties in Lagrangian measurements. The problem is even worse when other phenomena, like fluid-particle heat transfer or particle collisions, are studied [2]. In fact, the long-standing experimental tools for investigating turbulent flows, such as hot-wire anemometry, at best only provide data on the velocity field and its spatial correlation function. Over the past few decades, new techniques have been developed, employing on fast-imaging to follow particles in turbulent flows. Such developments in experimental tools and methods have led to collecting a very new information about the motion of particles in turbulent flows. yet detecting collisions between a large number of tiny particles in a well-controlled laboratory experiment is not possible [4]. For instance, near-wall interaction of particles in wall-bounded flows has been investigated recently by [5, 6] to study of particle-wall interaction in configuration which a solid wall is present. Therefore, direct numerical simulations (DNSs) have been always an important tool to obtain detailed results on features which cannot be directly measured. In fact, DNS provides a powerful tool to extend the existing insights into complex flow regimes like particle-laden turbulent flows, even if it is still limited to relatively low to medium Reynolds numbers due to the need for huge computational resources. In non-isothermal turbulent flows, the interaction between fluid and particles in terms of thermal properties has been explored in several works, mainly using the point-particle approach that applies to small sub-Kolmogorov particles. Most of the research has focused on channel flows [11, 12, 13, 14, 15] and homogeneous turbulence [16, 17, 18, 19]. However, recently, a few studies have examined the fluid-particle thermal interaction in the time-evolving shearless thermal mixing layer generated at the interface between two fluid regions with different temperatures. This configuration can serve also as a benchmark for turbulence models. The studies investigated both one-way and two-way coupling regimes [20, 21], with a focus on collisionless suspensions and the impact of particle inertia and Reynolds number.

Furthermore, collisions between particles play a crucial role in heat transfer in fluidized beds because heavy particles are able to cross the wall thermal layer, thus transferring heat between the wall and the core region of the pipe. However, in such applications, volume fractions are high, usually on the order of 10^{-2} [22], well above the limit of twoway coupling between point particles. Only a few theoretical works have considered the effect of collisions on heat transfer, such as [23], who studied the heat transferred between elastically colliding spherical particles. Collisions are usually not taken into account when analyzing heat transfer by particles in a turbulent flow, despite their increased frequency with higher volume fractions. Carbone et al. [17] studied the effect of particle-particle collisions on temperature statistics in homogeneous and isotropic turbulence in the one-way coupling regime at low Reynolds numbers, finding a minor effect on small-scale temperature statistics. However, collisions can decelerate small particles while accelerating large ones, resulting in an enhanced velocity scattering that can affect particles' ability to carry enthalpy over long distances in the presence of a strong temperature gradient. This scattering impacts how the presence of particle particles can enhance heat transfer compared to an unseeded flow [20, 21].

To investigate how inter-particle collisions impact heat transfer and fluid-particle correlations, we expanded on our previous research by examining the effect of elastic collisions in the simplest inhomogeneous flow configuration already considered in [20, 21]. In this configuration, heat is transferred between two regions at different temperatures through a statistically steady homogeneous and isotropic velocity field, creating a mixing layer at the boundary between the two regions where fluctuations of temperature and velocities correlate. We compare single-point statistics with the collisionless regime in the same overall flow configuration [20, 21]. In section 2, we provide a detailed description of the physical model and numerical methods used to simulate the collisional turbulent gas-particle flow. In section 3, we discuss the results from our simulations. A comparison between the relative particleto-fluid velocity-temperature correlation variation in terms of Stokes number and Taylor micro-scale Reynolds number for collisional and collisionless flow regimes, as well as an analysis of the temperature of colliding particles is included. Finally, in section 4, we provide a brief summary of the main conclusions.

2. Physical model

2.1 Governing equations

In this study, we use an Eulerian-Lagrangian approach to model the dynamics of a non-homothermal incompressible flow seeded with particles. We distinguish between the continuous fluid phase and the discrete particle phase, with temperature variations assumed to be small enough to not significantly change fluid density. Therefore, within these hypotheses, the fluid phase is represented by the following system of equations:

$$\nabla \cdot \boldsymbol{u} = 0, \tag{1}$$

$$\frac{\partial \boldsymbol{u}}{\partial t} + \boldsymbol{u} \cdot \nabla \boldsymbol{u} = \frac{1}{\rho_0} \nabla p + \nu \nabla^2 \boldsymbol{u} + \boldsymbol{f}_u, \tag{2}$$

$$\frac{\partial T}{\partial t} + \boldsymbol{u} \cdot \nabla T = \kappa \nabla^2 T + \frac{1}{\rho_0 c_{p0}} C_T, \tag{3}$$

where $\boldsymbol{u}(t,\boldsymbol{x})$, $T(t,\boldsymbol{x})$, and $p(t,\boldsymbol{x})$ are the fluid velocity, temperature, and pressure fields, respectively. The constants ρ_0 , c_{p0} , ν , and κ represent the fluid density, isobaric specific heat capacity, kinematic viscosity, and thermal diffusivity, respectively. The body force \boldsymbol{f}_u is introduced to maintain turbulent fluctuations in a statistically steady state, and C_T is the heat exchanged per unit time and unit mass with particles, representing the particle thermal back reaction on the flow. Similarly to previous works (e.g. [17, 18, 20, 21]), we assume a oneway coupling regime for momentum exchange, so that no force is exerted by particles on the fluid. This assumption holds true in dilute regimes, as previous works have found that momentum feedback has a minor thermal effect on fluid temperature statistics [17].

We consider the motion of a set of identical small, rigid spherical particles. The particles are assumed to have a radius R much smaller than the Kolmogorov length-scale η so that they are considered material points. They have a mass density much greater than the fluid density, making the Stokes drag force the dominant term in the Maxey-Riley equation [24]. An equation for the particle temperature can be derived under the same assumptions. Thus, the dynamics of each particle can be described by the following equations:

$$\frac{\mathrm{d}\boldsymbol{x}_p(t)}{\mathrm{d}t} = \boldsymbol{v}_p,\tag{4}$$

$$\frac{\mathrm{d}\boldsymbol{v}_p(t)}{\mathrm{d}\,t} = \frac{\boldsymbol{u}(t,\boldsymbol{x}_p) - \boldsymbol{v}_p(t)}{\tau_v},\tag{5}$$

$$\frac{\mathrm{d}\vartheta_p(t)}{\mathrm{d}\,t} = \frac{T(t, \boldsymbol{x}_p) - \vartheta_p(t)}{\tau_{\vartheta}},\tag{6}$$

where $x_p(t)$, $v_p(t)$, and $\vartheta_p(t)$ are the position, velocity, and temperature of the p-th particle, respectively. The momentum and thermal relaxation times τ_v and τ_ϑ are given by

$$\tau_v = \frac{2}{9} \frac{\rho_p}{\rho_0} \frac{R^2}{\nu}, \qquad \tau_{\vartheta} = \frac{1}{3} \frac{\rho_p c_{pp}}{\rho_0 c_{p0}} \frac{R^2}{\kappa}, \tag{7}$$

where ρ_p and c_{pp} denote the particle density and specific heat at constant pressure. Particle-particle interactions,

other than collisions, are not considered. The particle thermal feedback per unit time and unit volume in equation (2) is given by

$$C_T(t, \boldsymbol{x}) = \frac{4}{3}\pi R^3 \rho_p c_{pp} \sum_{p=1}^{N_p} \frac{\mathrm{d}\vartheta_p(t)}{\mathrm{d}t} \delta[\boldsymbol{x} - \boldsymbol{x}_p(t)].$$
 (8)

where $\delta(\cdot)$ is the Dirac delta function.

2.2 Flow setup and numerical method

We investigate the heat transfer between two homogeneous regions with different temperatures, T_1 and $T_2 < T_1$, in a homogeneous and isotropic velocity field. To simulate this phenomenon, we solve the governing equations described in Section 2.1 in a parallelepiped domain with dimensions $L_1 = L_2$ and $L_3 = 2L_1$ along the x_1 , x_2 , and x_3 directions. The initial temperature distribution is set to T_1 in the half-domain where $x_3 < L_3/2$ and T_2 in the half-domain where $x_3 > L_3/2$.

We apply periodic boundary conditions to the velocity field on all faces of the domain, while for temperature, we decompose it into a mean linear field and a fluctuating part, as described in [20, 21]. This allows us to apply periodic boundary conditions to the fluctuating part of the temperature field. Any particles that exit the domain are reintroduced on the opposite side.

The governing equations (1-8) are made dimensionless by using $L_1/2\pi$ as length scale, a velocity scale deduced from the imposed kinetic energy dissipation rate ε , and the temperature difference $T_1 - T_2$ as temperature scale [20, 21]. To make the results more physically significant, the Taylormicroscale is used as the reference length in the definition of the Reynolds number. In the dimensionless form, the flow is governed by the Reynolds number Re = $u'\lambda/\nu$, the Prandtl number $\Pr = \nu/\kappa$, and the particle-to-fluid heat capacity ratio $arphi_{artheta}=arphi(
ho_{p}c_{pp})/(
ho_{0}c_{p0})$, where arphi is the particle volume fraction. The particle dynamics are described by the Stokes numbers, which represent the ratio between their relaxation times and the flow timescales. To characterize the particle dynamics in terms of local fluctuations of fluid state, the Kolmogorov timescale $\tau_{\eta} = (\nu/\varepsilon)^{1/2}$ is used instead of the large-scale time used in the adimensionalization. Thus, the Stokes number St $= au_v/ au_\eta$ and the thermal Stokes number St $_{artheta}= au_{artheta}/ au_\eta$ are used to describe the particle dynamics. All relevant flow parameters are listed in table 1.

A fully dealiased pseudospectral method, using the 3/2-rule, was employed to discretize the spatial domain of the fluid phase equations (1–3). The forcing function f_u was defined in Fourier space as

$$\hat{f}_{u,i}(t, \boldsymbol{\kappa}) = \varepsilon \frac{\hat{u}_i(t, \boldsymbol{\kappa})}{\sum_{||\boldsymbol{\kappa}||=\kappa_f} ||\hat{u}_i(t, \boldsymbol{\kappa})||^2} \delta(||\boldsymbol{\kappa}|| - \kappa_f), \quad (9)$$

Table 1: Dimensionless flow parameters.

Simulation		I	II	III
Taylor microscale Reynolds number	${\sf Re}_\lambda$	56	86	124
Taylor microscale	λ	0.226	0.29	0.35
Integral length scale	ℓ	0.40	0.74	0.94
Root mean square of velocity fluctuations	u'	0.59	0.71	0.85
Forced wavenumber	k_f	5	$\sqrt{6}$	$\sqrt{3}$
Prandtl number	Pr	0.71	0.71	0.71
mean turbulent kinetic energy dissipation rate	ε	0.25	0.25	0.25
Kolmogorov length scale	η	0.0153	0.0153	0.0153
Kolmogorov time scale	$ au_\eta$	0.098	0.098	0.098
Particle volume fraction	arphi		4×10^{-4}	
Density ratio	ρ_p/ρ_0		10^{3}	
Stokes number ratio	$\mathrm{St}_{\vartheta}/\mathrm{St}$		4.43	
Stokes number	St	0.2; 0.3; 0.5; 0.7; 0.8; 0.9; 1; 1.2; 1.5; 2; 2.5; 3		

where ε denotes the energy injection rate, equal to the kinetic energy dissipation in statistically steady conditions, and κ_f is the forced wavenumber. Interpolation of fluid velocity and temperature at particle positions, and computation of the particle thermal feedback (8), were carried out using a recent numerical method [25, 26] based on inverse and forward non-uniform fast Fourier transforms with a fourth-order B-spline basis. Integration in time was performed for both the carrier flow equations (1–3) and the particle equations (5)–(6) using a second order exponential integrator.

2.3 Inter-particle collision model

In this study, we focus on elastic binary collisions that occur when the distance between the centres of two particles is equal to their diameter. To introduce these collisions into the numerical simulation, a first-order particle trajectory reconstruction is performed after each time step. Therefore, a collision between the p-th and q-th particles in a time step $t \in [t_n, t_{n+1})$ occurs when the following equation,

$$||(1 - \tilde{t})(\boldsymbol{x}_p(t_n) - (\boldsymbol{x}_q(t_n)) + \tilde{t}(\boldsymbol{x}_p(t_{n+1})) - (\boldsymbol{x}_q(t_{n+1}))|| = 2r_p,$$
(10)

where $\tilde{t}=(t-t_n)/\Delta t$ has a real solution of (10) for $\tilde{t}\in[0,1)$. In such a case, the positions and velocities of the colliding particles at the end of the time step are obtained from momentum and energy conservation, i.e. they move with the velocity achieved after the collision for the remaining part of the time step. It is assumed that no heat transfer occurs between colliding particles at the impact event and that no direct hydrodynamic interaction, except inter-particle collisions, is taken into account [27]. However, direct collision detection is computationally expensive and not feasible for a large number of

particles N_p because it requires $\mathcal{O}(N_p^2)$ numerical operations. To address this issue, the particles are grouped within small boxes, and particle collisions are only detected between particles within the same box. This approach is more practical and computationally efficient. The effect of the box boundaries can be eliminated by shifting the boxes and repeating the algorithm [27].

3. Results

We present a comparison between the heat transfer in the collisional and collisionless regimes in the two-way thermally coupled regimes by carrying out in both regimes simulations according to the parameters in table 1. We used a constant thermal Stokes number to Stokes number ratio, which we have set equal to 4.43, a value representative of water droplets in air. We focus on single-point statistics of fluid and particle temperature and velocity. Since the velocity field is statistically homogeneous and the temperature field is homogeneous in directions x_1 and x_2 , all the statistics here presented have been obtained by averaging over planes normal to the inhomogeneous direction x_3 , i.e. on (x_1, x_2) planes, so that all statistics are functions of (t, x_3) . Due to the finite size of the domain and this plane averaging method, all statistics are affected by some level of noise which produces an uncertainty over the results. The level of uncertainty can be estimated from the fluctuations in the statistics of the fluid and particle velocity fields in the one-way coupling regime, since homogeneity and implies uniform moments. From that we can estimate a relative error of less than 1% in the mean temperature and around 6% in fluid second order moments, while it increases to about 8% in particle second order moments by considering a single simulation. Conditional averages have a larger error, up to 8-

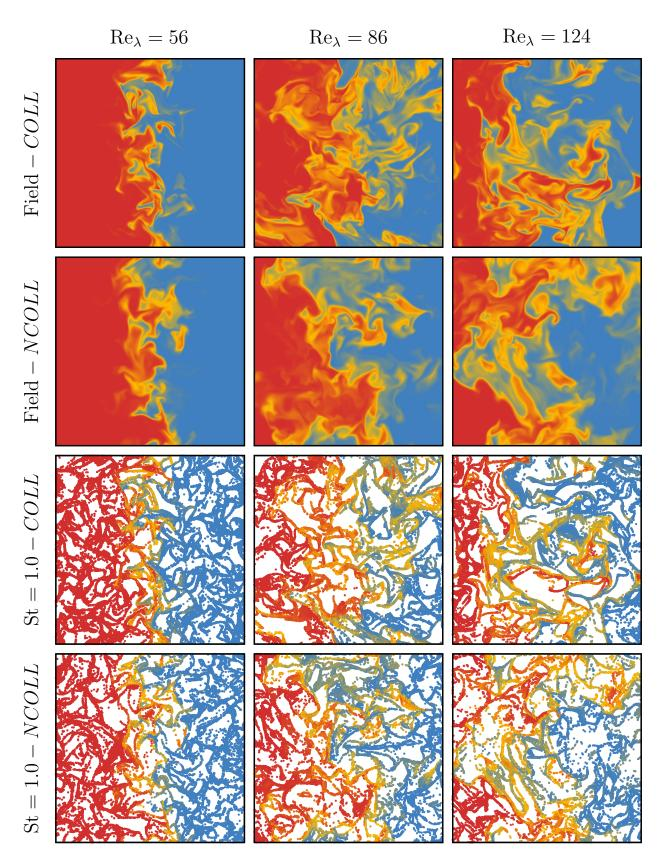


Figure 1: Visualization of fluid fields and suspended particles at $\mathrm{St}=1$ in a small slab around a (x_1,x_3) plane after three eddy turnover times ℓ/u' in collisional and collisionless regimes at different Re_λ . Particles, out of scale, are coloured according to their temperature, the red colour denotes the highest temperature in the domain, and the blue colour the lowest temperature.

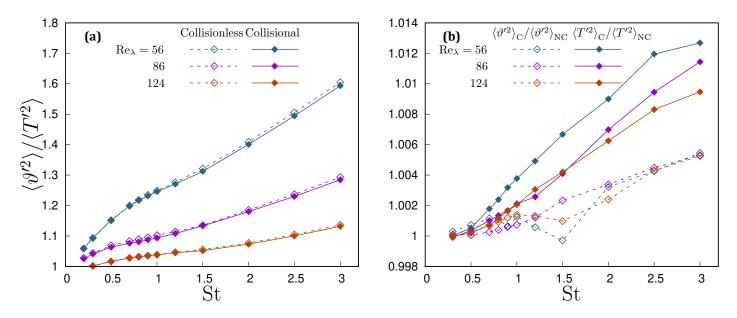


Figure 2: (a) Ratio between particle temperature variance and fluid temperature variance (b) particle-to-particle and fluid-to-fluid temperature variance ratio in two-way coupling simulations with and without collisions. Variances are measure in the central part of the domain, where heat transfer takes place.

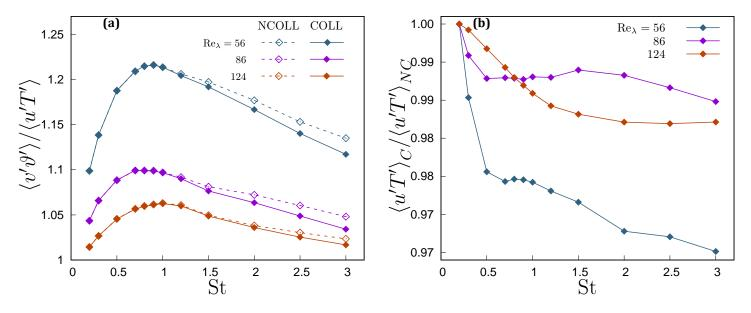


Figure 3: (a) Particle to fluid velocity-temperature correlation ratio as a function of the Stokes number at different Taylor microscale Reynolds numbers. (Solid lines indicate the collisional regime, while dashed lines denote collisionless simulations.) (b) the ratio between fluid velocity-temperature correlation in collisional and collisionless regimes.

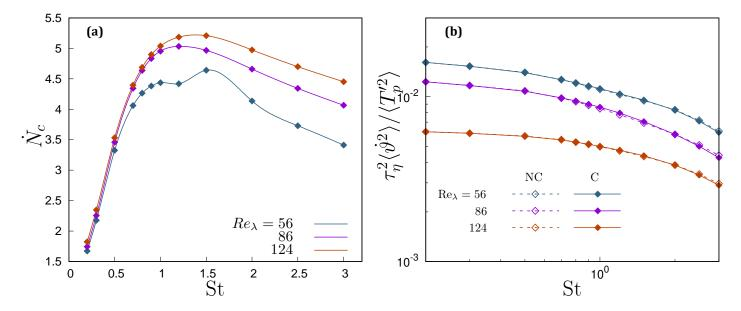


Figure 4: (a) Mean collision rate, number of collisions per unit time and volume in terms of Stokes number at different Taylor microscale Reynolds numbers,(b) the normalized variance of particle temperature derivative as a function of St.

10% in the mean temperature difference at collisions, due to the more limited sample size. This error is reduced when also averages on more realizations are considered.

A visualization of the instantaneous temperature of the carrier flow and particles in presented in Figure 1 in a plane parallel to the mean temperature gradient after three eddy turnover times. It shows the mixing of warmer and colder fluid by turbulent eddies as well as particles as they move across the plane initially separating the two regions at different temperatures, being heated or cooled by the fluid in the process. After a transient of a few eddy turnover times, this flow configuration quickly leads to a self-similar stage of evolution where all flow and particle statistics collapse when rescaled with the mixing layer thickness δ . The mixing layer thickness can be defined as $(T_1 - T_2)/\max\{|\partial T/\partial x_3|\}$ [20, 21, 28, 29] and exhibits an almost diffusive time growth. This stage is reached after a few eddy turnover times $\tau = \ell/u'$, during which a hightemperature variance region develops in the thermally inhomogeneous region.

During this self-similar stage of evolution, the particle-to-fluid temperature variance ratio remains constant. It can be observed from Figure 2(a) that collisions tend to slightly reduce the variance of particle temperature compared to the fluid temperature, especially at larger Stokes numbers. Due to the particle thermal feedback, the fluid temperature variance increases more than the particle variance, particularly at large Stokes numbers, over the collisionless regime (see Figure 2(b)). However, this difference is small and could only become significant at higher volume fractions.

Figure 3 (a) shows the most important result, the cor-

relation between velocity and temperature fluctuations, which is proportional to the mean heat transfer across the layer separating the two homothermal regions. Indeed, the mean heat transfer in the inhomogeneous direction x_3 is given by

$$\dot{q} = -\lambda \frac{\partial \langle T \rangle}{\partial x_3} + \rho_0 c_{p0} \langle u_3' T' \rangle + \varphi \rho_p c_{pp} \langle v_3' \vartheta' \rangle \tag{11}$$

where the first term is the diffusive heat transfer, the second one is the carrier flow convection, and the last one is the particle contribution. Accordingly, to better understand the particle contribution in the mixing layer, turbulent heat flux in inhomogeneous direction x_3 can be normalized by the heat transfer in a static, non-moving system by using the definition of mixing layer thickness δ which is the only relevant length-scale in this flow, i.e. by the heat transfer in a purely diffusive system.

The ratio $\langle v_3'\vartheta'\rangle/\langle u_3'T'\rangle$ is the parameter which gives a measure of the contribution of particles to the heat transfer through the non homothermal layer with respect to the convective heat flux due to fluid turbulent motions. Figure 3(a) shows this ratio for three different Reynolds numbers as a function of the Stokes number. All quantities are computed in the centre of the domain, where correlations have their maxima. During the self-similar stage of the mixing layer the ratio $\langle v_3'\vartheta'\rangle/\langle u_3'T'\rangle$ does not vary on time, because all fluxes are proportional since they scale with the same $\delta(t)$. The ratio has a maximum when the Stokes number is of order one, that is, in correspondence of the highest particle clustering. In the vanishing inertia limit, i.e. when the Stokes number tends toward zero, particles move like passive tracers. However, since in our configuration also the thermal inertia tends

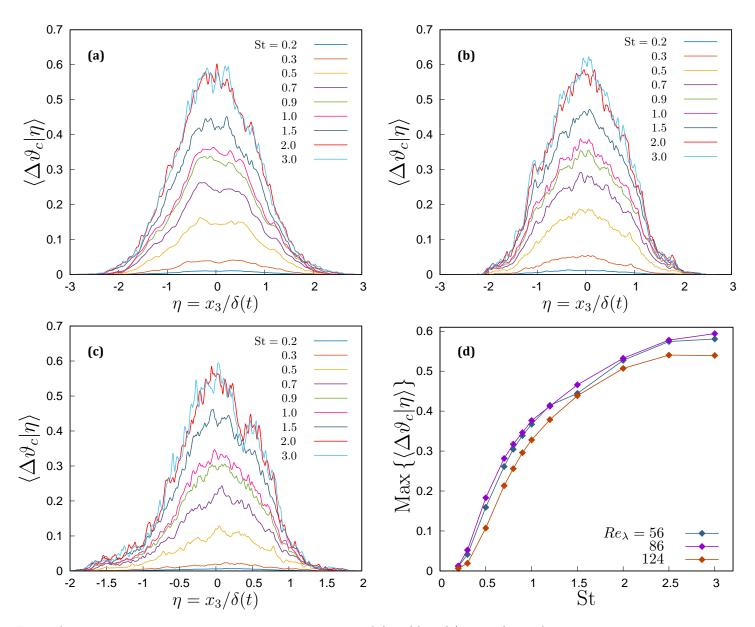


Figure 5: Mean temperature difference between colliding particles $\Delta \vartheta_c = |\vartheta_a - \vartheta_b|$, where ϑ_a and ϑ_b are the temperatures of the colliding particles conditioned on the normalized position η in the x_3 direction at collision: (a) $\mathrm{Re}_\lambda = 56$, (b) $\mathrm{Re}_\lambda = 84$, (c) $\mathrm{Re}_\lambda = 124$. (d) Maximum of the mean temperature difference of colliding particles as a function of the Stokes number St.

to vanish in this limit, because St_{ϑ}/St has been kept constant, thus we have $\langle v_3'\vartheta'\rangle/\langle u_3'T'\rangle \rightarrow 1$ when St $\rightarrow 0^+$. On the opposite limit of very large inertia, when St $\,
ightarrow\,\infty$, particles velocity and temperature tend to decorrelate from the fluid velocity and temperature, leading to a gradual reduction of $\langle v_3' \vartheta' \rangle / \langle u_3' T' \rangle$. The same trend can be observed at all the simulated Reynolds numbers. Particle inertia gradually modulates the ratio $\langle v_3' \vartheta' \rangle / \langle u_3' T' \rangle$, which increases with the Stokes number. Since collisions produce a scattering of the particles, in the two-way coupling regime this results in a different modulation of fluid temperature fluctuations by particle feedback, because collisions reduce the tendency of particles to concentrate in correspondence of large gradients of the advected scalars [17]. However, as figure 4(b) shows, this effect is of minor importance and, at the volume fractions here considered, negligible. Therefore, the variation of $\langle v_3'\vartheta'\rangle/\langle u_3'T'\rangle$ can be almost entirely be attributed to the attenuation of the particle temperature-velocity correlation. Indeed, the modification of particle trajectories produces a scattering which decorrelates their velocity from their temperature and, as such, reduces their ability to transport heat over long distances. The collision rate in a turbulent flow tends to be higher for larger particles, because their inertia decorrelate their velocity from the fluid velocity, thus allowing for large relative velocities between particles even at small separations. Coupled with the particle clustering and preferential concentration, which increase local particle densities in low strain regions, the collision rate has a maximum when the Stokes number is of order one, as figure 4(a) shows. As St becomes larger the collision rate slowly reduces and, in the limit St $\to \infty$, would approach the ballistic limit. Anyway, only at large Stokes number, ${\rm St}\gtrsim 1.5$, a significant attenuation can be observed, due to the fact that, notwithstanding the collision rate reduces, the variance of the fluid-particle temperature difference grows much faster with St. According to figure 4(b), $au_{\eta}^2 \langle \dot{\vartheta}^2
angle$ becomes constant at low St and scales as St $^{\alpha}$, with $\alpha \simeq -0.9$, at high St, so that $\langle (T-\vartheta)^2 \rangle = \tau_n \langle \dot{\vartheta}^2 \rangle \mathrm{St}_{\vartheta}^2 \sim \mathrm{St}^{\alpha+2}$. The behaviour of particle temperature derivative in this inhomogeneous flow is different from what has been observed in homogeneous turbulence [16], due to the existence of a strong temperature gradient which dominate temperature variations over large scales. This make large particles be able to travel further in the x_3 direction, thus easily enter regions with much different temperatures, so that this leads larger particles with a higher thermal capacity to experience, in the mean, larger temperature derivatives than in an homogeneous flow. While this allows for an increase in the heat transfer, it is also responsible of the more intense reduction of the temperature-velocity correlation when collisions are taken into account. In fact, collisions between particles with very different temperatures occur between particles coming from distant zones in the inhomogeneous direction, which is possible only for large inertia and thermal inertia, but collisions generates a scatter that modifies their velocity in the x_3 direction, not their temperature, thus reducing the $\langle v'\vartheta'\rangle$ correlation. This is clearly visible in figure 5(a,b,c), which shows the mean temperature difference between colliding particles as a function of the normalized position across the thermal mixing layer for different inertia. Larger particles are more able to cross temperature fronts [17], while their larger heat capacity allows them to retain their own temperature, so that they can have very different temperatures when they collide.

4. Conclusion

In this study, we investigated the impact of particle collisions on heat transfer in a dilute particle-laden turbulent flow, with a particle volume fraction kept constant at $\varphi=4\times10^{-4}$ so that the point-particle approach can be used. We have shown that particle collisions have a minimal effect on the heat transfer when the Stokes number is less than 1, but, when the Stokes number is larger than 1, there is a slight reduction, of about 10%, in the particle-velocity-temperature correlation in the inhomogeneous region where heat transfer occurs. Nevertheless, we can conclude that collisions do not significantly affect the ability of particles to modulate large-scale fluid temperature fluctuations. Based on these results, we infer that incorporating collisions into bulk models of heat transfer in dilute particle-laden flows is unnecessary.

Acknowledgements

The authors acknowledge the CINECA award IsB26_DroMiLa, HP10BU46TS, under the ISCRA initiative, for the availability of high performance computing resources and support. Additional computational resources provided by hpc@polito (http://www.hpc.polito.it) are also gratefully acknowledged.

References

- [1] P. Saffman and J. Turner, "On the collision of drops in turbulent clouds," *Journal of Fluid Mechanics*, vol. 1, no. 1, pp. 16–30, 1956.
- [2] A. Pumir and M. Wilkinson, "Collisional aggregation due to turbulence," *Annual Review of Condensed Matter Physics*, vol. 7, no. 1, pp. 141–170, 2016.
- [3] S. Sundaram and L. R. Collins, "Collision statistics in an isotropic particle-laden turbulent suspension. Part 1. Direct numerical simulations," *Journal of Fluid Mechanics*, vol. 335, pp. 75–109, 1997.
- [4] F. Toschi and E. Bodenschatz, "Lagrangian properties of particles in turbulence," *Annual Review of Fluid Mechanics*, vol. 41, no. 1, pp. 375–404, 2009.

- [5] H. Liu, Y. Feng, and X. Zheng, "Experimental investigation of the effects of particle near-wall motions on turbulence statistics in particle-laden flows," *Journal of Fluid Mechanics*, vol. 943, p. A8, 2022.
- [6] X. Zheng, G. Wang, and W. Zhu, "Experimental study on the effects of particle-wall interactions on vlsm in sandladen flows," *Journal of Fluid Mechanics*, vol. 914, p. A35, 2021.
- [7] L. I. Zaichik and V. M. Alipchenkov, "Pair dispersion and preferential concentration of particles in isotropic turbulence," *Physics of Fluids*, vol. 15, pp. 1776–1787, 05 2003.
- [8] G. Falkovich, K. Gawędzki, and M. Vergassola, "Particles and fields in fluid turbulence," *Review of Modern Physics*, vol. 73, pp. 913–975, Nov 2001.
- [9] K. Gustavsson, E. Meneguz, M. Reeks, and B. Mehlig, "Inertial-particle dynamics in turbulent flows: caustics, concentration fluctuations and random uncorrelated motion," *New Journal of Physics*, vol. 14, p. 115017, nov 2012.
- [10] G. P. Bewley, E.-W. Saw, and E. Bodenschatz, "Observation of the sling effect," *New Journal of Physics*, vol. 15, p. 083051, aug 2013.
- [11] F. Zonta, C. Marchioli, and A. Soldati, "Direct numerical simulation of turbulent heat transfer modulation in micro-dispersed channel flow," *Acta Mechanica*, vol. 195, pp. 305–326, 2008.
- [12] J. G. M. Kuerten, C. W. M. van der Geld, and B. J. Geurts, "Turbulence modification and heat transfer enhancement by inertial particles in turbulent channel flow," *Physics of Fluids*, vol. 23, no. 12, pp. 123301/1–8, 2011.
- [13] F. Rousta and B. Lessani, "Near-wall heat transfer of solid particles in particle-laden turbulent flows," *International Communications in Heat and Mass Transfer*, vol. 112, pp. 104475/1–7, 2020.
- [14] M. Nakhaei and B. Lessani, "Effects of solid inertial particles on the velocity and temperature statistics of wall bounded turbulent flow," *International Journal of Heat and Mass Transfer*, vol. 106, pp. 1014–1024, 2017.
- [15] P. L. Johnson, "Predicting the impact of particle-particle collisions on turbophoresis with a reduced number of computational particles," International Journal of Multiphase Flow, vol. 124, pp. 103–182, 2020.
- [16] J. Béc, H. Homann, and G. Krstulovic, "Clustering, fronts, and heat transfer in turbulent suspensions of heavy particles," *Physical Review Letters*, vol. 112, pp. 234503/1–5, 2014.
- [17] M. Carbone, A. D. Bragg, and M. Iovieno, "Multiscale fluid-particle thermal interaction in isotropic turbu-

- lence," *Journal of Fluid Mechanics*, vol. 881, pp. 679–721, 2019.
- [18] I. Saito, T. Watanabe, and T. Gotoh, "Modulation of fluid temperature fluctuations by particles in turbulence," *Journal of Fluid Mechanics*, vol. 931, p. A6, 2022.
- [19] H. Pouransari and A. Mani, "Particle-to-fluid heat transfer in particle-laden turbulence," *Physical Review Fluids*, vol. 3, p. 074304, Jul 2018.
- [20] H. R. Zandi Pour and M. Iovieno, "Heat transfer in a non-isothermal collisionless turbulent particle-laden flow," *Fluids*, vol. 7, no. 11, pp. 345/1–24, 2022.
- [21] H. R. Zandi Pour and M. Iovieno, "Heat transfer enhancement by suspended particles in a turbulent shearless flow," 33rd Congress of the International Council of the Aeronautical Sciences, ICAS 2022, vol. 4, p. 2452 2463, 2022.
- [22] F. Jiang, H. Wang, Y. Liu, G. Qi, A. E. Al-Rawni, P. Nkomazana, and X. Li, "Effect of particle collision behavior on heat transfer performance in a down-flow circulating fluidized bed evaporator," *Powder Technology*, vol. 381, pp. 55–67, 2021.
- [23] J. Sun and M. M. Chen, "A theoretical analysis of heat transfer due to particle impact," *International Journal of Heat and Mass Transfer*, vol. 31, pp. 969–975, 1988.
- [24] M. R. Maxey and J. J. Riley, "Equation of motion for a small rigid sphere in a nonuniform flow," *Physics of Fluids*, vol. 26, no. 4, pp. 883–889, 1983.
- [25] M. Carbone and M. Iovieno, "Application of the non-uniform fast fourier transform to the direct numerical simulation of two-way coupled turbulent flows," *WIT Transactions on Engineering Sciences*, vol. 120, pp. 237–248, 2018.
- [26] M. Carbone and M. Iovieno, "Accurate direct numerical simulation of two-way coupled particle-laden flows through the nonuniform fast fourier transform," *Int. J. Safety and Sec. Eng.*, vol. 10, no. 2, pp. 191–200, 2020.
- [27] R. Onishi, K. Takahashi, and J. C. Vassilicos, "An efficient parallel simulation of interacting inertial particles in homogeneous isotropic turbulence," *Journal of Computational Physics*, vol. 242, pp. 809–827, 2013.
- [28] H. R. Zandi Pour and M. Iovieno, "The effect of particle collisions on heat transfer in a non-isothermal dilute turbulent gas-particle flow," 8th World Congress on Momentum, Heat and Mass Transfer, March 2023.
- [29] H. R. Zandi Pour and M. Iovieno, "On the heat transfer in particle-laden turbulent flows: the effect of collision in an anisothermal regime," 9th World Congress on Mechanical, Chemical, and Material Engineering, August 2023.