

Two-vortex equilibrium in the flow past a flat plate at incidence

*Original*

Two-vortex equilibrium in the flow past a flat plate at incidence / Zannetti, Luca; Gourjii, A.. - In: JOURNAL OF FLUID MECHANICS. - ISSN 0022-1120. - 755:(2014), pp. 50-61. [10.1017/jfm.2014.418]

*Availability:*

This version is available at: 11583/2561802 since:

*Publisher:*

Cambridge University Press

*Published*

DOI:10.1017/jfm.2014.418

*Terms of use:*

This article is made available under terms and conditions as specified in the corresponding bibliographic description in the repository

*Publisher copyright*

(Article begins on next page)

# Two-vortex equilibrium in the flow past a flat plate at incidence

Luca Zannetti<sup>1†</sup>, and Alexandre Gourjii<sup>2</sup>

<sup>1</sup>DIMEAS, Politecnico di Torino, C.so Duca degli Abruzzi 24, 10129 Torino, Italy

<sup>2</sup>National Technical University of Ukraine “KPI”, 37 Pobedy av., 03056 Kiev, Ukraine.

(Received ?; revised ?; accepted ?. - To be entered by editorial office)

The 2D inviscid incompressible steady flow past an inclined flat plate is considered. A locus of asymmetric equilibrium configurations for vortex pairs is detected. It is shown that the flat geometry has peculiar properties compared to other geometries: i) In order to satisfy the Kutta condition at both edges, which ensures flow regularity, the total circulation and the force acting on the plate must be zero; and ii) the Kutta condition and the free vortex equilibrium conditions are not independent of each other. The nonexistence of symmetric equilibrium configurations for an orthogonal plate is extended to more general asymmetric flows.

**Key words:**

---

## 1. Introduction

According to Meleshko & Aref (2007), Joukowski (1907) was the first to consider a vortex pair in the steady flow past an orthogonal flat plate. He argued that the Kutta condition, which ensures regular flow at the plate edges, cannot be satisfied if the vortex pair is standing in equilibrium. Since then, a controversy arose that lasted for nearly seventy years. Meleshko & Aref (2007) list nine references which alternately rejected and confirmed that result. The dispute was closed by Smith & Clark (1975), who analytically proved that Joukowski was right.

The detection of equilibrium configurations of point vortices in 2D flows past bluff bodies presents interests which go beyond the general theoretical ones. For instance, as described by Gallizio *et al.* (2010) and references therein, point vortices can be continued into vortex patches à la Prandtl-Batchelor and their equilibria are relevant to flow control at high  $Re$ .

The problem of the existence of vortex pair equilibria in a regular flow past a flat plate is considered here for the general case of asymmetric flow. The asymmetry in the flow is created by the inclination of the plate, or by an asymmetric vortex pair. Loci of equilibrium configurations exist when the plate is not orthogonal to the flow, that is, when the angle of attack  $\alpha$  is non-zero. As  $\alpha$  goes to zero the solution symmetrizes, but the distances from the plate to the vortices go to infinity. This implies that not only two-vortex equilibria do not exist, as shown by Smith & Clark (1975), but also asymmetric equilibria cannot realize at  $\alpha = 0$ .

As shown below, the flat geometry involves aspects which set it apart from other 2D geometries and which might not have been anticipated. Unlike other geometries, the flow

---

† Email address for correspondence: luca.zannetti@polito.it

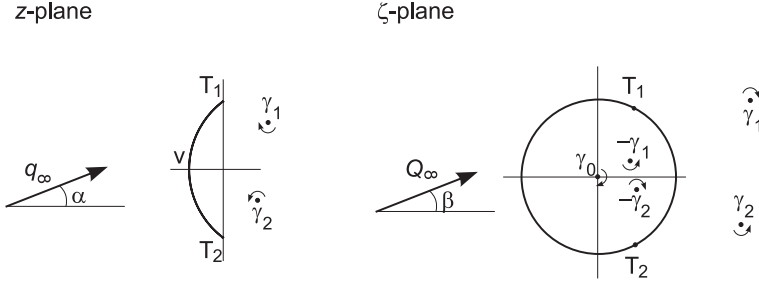


FIGURE 1. Schematic of physical and transformed planes.

regularity at the flat-plate edges, that is the enforcement of the Kutta condition, implies a zero global circulation and a relationship between the vortex equilibrium equations. Moreover, continuation arguments as in Gallizio *et al.* (2010), suggest that the topology of the wake past a flat plate is incompatible with the asymptotic Batchelor flow model.

## 2. Governing equations

In this section, we derive the governing equations for more general geometries. We use the same flow model as in Elcrat *et al.* (2014), which refers to results presented at the IUTAM Symposium on Vortex-Dynamics held in 2013 at Fukuoka (Japan), where two standing point vortices are used to model the wake past bodies with two sharp edges.

In general, for any body geometry, the flow can be expressed by conformal mapping. A schematic is shown in figure 1, pertinent to a body shaped as a circular arc. Let  $z = f(\zeta)$  be the mapping that transforms the exterior of the unit circle of the complex  $\zeta$ -plane onto the exterior of the  $z$ -plane body, such that  $f(\infty) = \infty$ . The complex potential, expressed in the  $\zeta$ -plane, is

$$w = Q_\infty \left( e^{-i\beta} \zeta + \frac{e^{i\beta}}{\zeta} \right) + \frac{1}{2\pi i} \left( \gamma_0 \log \zeta + \sum_{j=1}^2 \gamma_j \log \frac{\zeta - \zeta_j}{\zeta - 1/\bar{\zeta}_j} \right), \quad (2.1)$$

where  $\gamma_j$ ,  $\zeta_j$  ( $j = 1, 2$ ) are the circulations and locations of the free vortices, respectively,  $Q_\infty \exp(-i\beta) = q_\infty \exp(-i\alpha)(dz/d\zeta)_\infty$ , with  $q_\infty$  and  $\alpha$  being the flow velocity and incidence at infinity on the physical plane, and  $\gamma_0$  is the total circulation, that is, the circulation along a line which encloses the body and all vortices.

The complex velocity  $\vec{z}$  of a flow particle is  $\vec{z} = (dw/d\zeta)/(dz/d\zeta)$ , with

$$\frac{dw}{d\zeta} = Q_\infty \left( e^{-i\beta} - \frac{e^{i\beta}}{\zeta^2} \right) + \frac{1}{2\pi i} \left[ \frac{\gamma_0}{\zeta} + \sum_{j=1}^2 \gamma_j \left( \frac{1}{\zeta - \zeta_j} - \frac{1}{\zeta - 1/\bar{\zeta}_j} \right) \right], \quad (2.2)$$

and the complex velocity  $\vec{z}_j$  of a free vortex is

$$\vec{z}_j = \lim_{z \rightarrow z_j} \left( \frac{dw}{dz} - \frac{\gamma_j}{2\pi i} \frac{1}{z - z_j} \right),$$

that is

$$\vec{z}_j = \left( \bar{\zeta}_j' - \frac{\gamma_j}{4\pi i} \frac{d}{d\zeta_j} \log \frac{dz_j}{d\zeta_j} \right) / \frac{dz_j}{d\zeta_j} \quad (2.3)$$

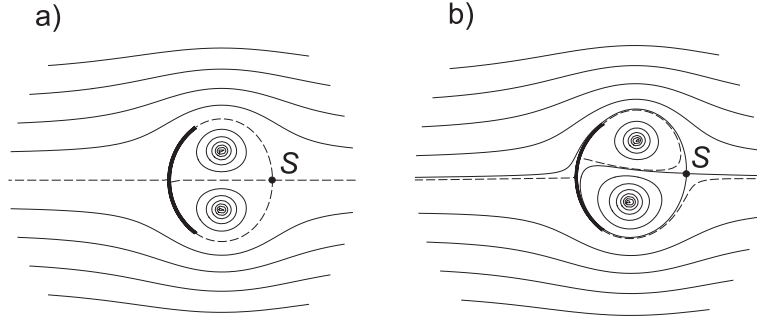


FIGURE 2. Flow past a circular arc ( $b = -0.5$ ) at  $\alpha = 0$ . Left:  $\gamma_0 = 0$ ,  $\gamma_1 = -\gamma_2 = -7.01$ ,  $z_1 = \bar{z}_2 = 0.49 + i0.56$ . Right:  $\gamma_0 = -0.38$ ,  $\gamma_1 = -6.99$ ,  $\gamma_2 = 7.63$ ,  $z_1 = 0.64 + i0.69$ ,  $z_2 = 0.50 - i0.47$

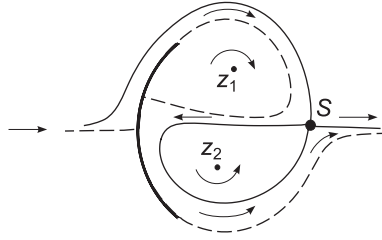


FIGURE 3. Schematic of the flow-pattern of figure 2b.

where

$$\begin{aligned} \bar{\zeta}_j' &= \lim_{\zeta \rightarrow \zeta_j} \left( \frac{dw}{d\zeta} - \frac{\gamma_j}{2\pi i} \frac{1}{\zeta - \zeta_j} \right) = \\ &= Q_\infty \left( e^{-i\beta} - \frac{e^{i\beta}}{\zeta_j^2} \right) + \frac{1}{2\pi i} \left[ \frac{\gamma_0}{\zeta_j} - \gamma_j \frac{1}{\zeta_j - 1/\bar{\zeta}_j} + \gamma_k \left( \frac{1}{\zeta_j - \zeta_k} - \frac{1}{\zeta_j - 1/\bar{\zeta}_k} \right) \right], \end{aligned} \quad (2.4)$$

with  $j = 1, 2$  and  $k = 2, 1$ . Relationship (2.3) between  $\dot{\bar{z}}_j$  and  $\bar{\zeta}_j'$  expresses how the vortex velocity transforms under conformal mapping and is generally referred to as the “Routh rule” (see, for instance, Clements (1973)).

We first consider a body shaped as a circular arc. With reference to figure 1, the arc edges are located at  $z_T = \pm i$  and the vertex at  $z_V = b$ . The Jukowskii transformation

$$z = \frac{1}{2} \left( |i - b| \zeta + b - \frac{1}{|i - b| \zeta + b} \right) \quad (2.5)$$

maps the arc onto the unit circle of the  $\zeta$ -plane.

The presence of two trailing edges requires that a regular flow has to satisfy two Kutta conditions:

$$\left( \frac{dw}{d\zeta} \right)_{\zeta_{T_1}} = \left( \frac{dw}{d\zeta} \right)_{\zeta_{T_2}} = 0 \quad (2.6)$$

### 3. Degrees of freedom

Once reference values of length and velocity are set, Eq. (2.1) shows that the flow depends on eight real parameters: the angle of attack  $\alpha$ , the circulations  $\gamma_0, \gamma_1, \gamma_2$  and the complex locations  $\zeta_1, \zeta_2$  of the free vortices. If the vortices are required to stand in

equilibrium, the degrees of freedom reduce to four, for the vortex complex velocities (2.3) have to be zero, i.e.  $\dot{\bar{z}}_j = 0$ . If two Kutta conditions are to be satisfied, two additional degrees of freedom are subtracted from the flow. In conclusion, for a given angle of attack  $\alpha$ , in general the flow past a body with two sharp edges is expected to have a single degree of freedom.

In Elcrat *et al.* (2014), this degree of freedom is represented by the global circulation  $\gamma_0$ , whose free selection results in different wake configurations. As an example, figure 2 shows two different flow fields past a circular arc, that are obtained using the same far field boundary conditions ( $\alpha$ ) but different global circulations  $\gamma_0$ . The left-hand side a) of the figure shows the symmetric streamline pattern relevant to a zero global circulation  $\gamma_0$ , while the right hand side b) shows the asymmetric pattern obtained for  $\gamma_0 = -0.38$ . A schematic of the streamline pattern of figure 2b is presented in figure 3.

The flow patterns shown in figure 2 can be regarded as inviscid models of steady wakes past bluff bodies. According to Batchelor (1956), in the limit as  $Re \rightarrow \infty$ , the wake should be formed by two vortex patches. By desingularizing the point vortices into vortex patches, as in Elcrat *et al.* (2000), the above solutions could be considered as the seeds from which the Batchelor flow solutions grow. In this respect, as pointed out in Elcrat *et al.* (2014), the two patterns in the figure are not equivalent. Let the wake be defined as the region bounded by the separating streamlines (dashed lines), in *a*) these streamlines join up at the stagnation point  $S$  and bound a closed wake, while in *b*) they do not join up and the wake is open. According to the Batchelor flow solution (Batchelor (1956)), only the closed topology *a*) is allowed because an embedded vortex patch, such as the one replacing the lower vortex in *b*), would be surrounded by a potential flow and would violate the maximum principle for vorticity (see Lugt (1985)).

The flow past a flat plate is an exception. Below we show that for a flat plate the satisfaction of the Kutta conditions requires that, for any angle of attack  $\alpha$ , the global circulation has to be zero, that is  $\gamma_0 = 0$ . According to the above arguments, one would expect that this flow has no degrees of freedom and that the number of solutions should be finite or zero. The above cited non existence of solution for a symmetric normal plate ( $\alpha = 0, \gamma_0 = 0$ ) seems to confirm this conclusion. On the contrary, we show that the flow past an inclined flat plate still retains one degree of freedom, that is, that there is a locus of infinite equilibrium configurations which satisfy the Kutta conditions, all with  $\gamma_0 = 0$ .

Consider the force  $L = L_x - i L_y$  acting on the plate and the Magnus forces  $M_j = M_{j_x} - i M_{j_y}$  exerted on the point vortices, where the subscripts  $x, y$  denote  $x, y$  components. The Magnus forces

$$M_j = i \gamma_j \dot{\bar{z}}_j$$

are non-zero for vortices which are held to stand in non-equilibrium locations, where  $\dot{\bar{z}}_j$  (equation (2.3)) is the velocity they would have if freely drifted by the stream. The resultant force  $F = F_x - i F_y$  on plate and vortices can be obtained by applying the steady-state Blasius formula to a closed line  $c$  which includes plate and vortices; according to the residue theorem, it yields:

$$F = L + \sum_{j=1}^N M_j = i/2 \oint_c (dw/d\zeta)^2 (d\zeta/dz) d\zeta = i q_\infty e^{-i\alpha} \gamma_0, \quad (3.1)$$

where  $N$  is the number of point vortices. If the vortices are standing in equilibrium, the Magnus forces are zero and the force  $L$  is orthogonal to the flow velocity at infinity. As shown, for instance, by Katz & Plotkin (2001), the force  $L$  is the resultant of the pressure acting on the plate sides, which provides a contribution orthogonal to the plate, and of the “suction forces”, which are parallel to the plate and are due to the flow singularities

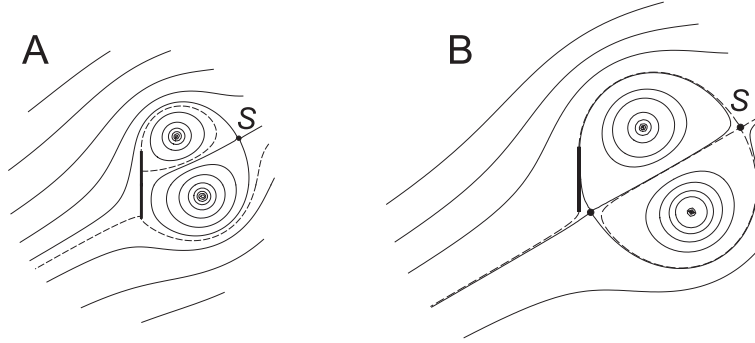


FIGURE 4. Streamlines for  $\alpha = 30^\circ$ . **A** ( $\vartheta_1 = 0.86$ ):  $z_1 = 1.05 + i1.43$ ,  $z_2 = 1.80 - i0.34$ ,  $\gamma_1 = -11.24$ ,  $\gamma_2 = 12.87$ ; **B** ( $\vartheta_1 = 0.64$ ):  $z_1 = 1.97 + i1.59$ ,  $z_2 = 3.45 - i1.01$ ,  $\gamma_1 = -18.72$ ,  $\gamma_2 = 18.87$ .

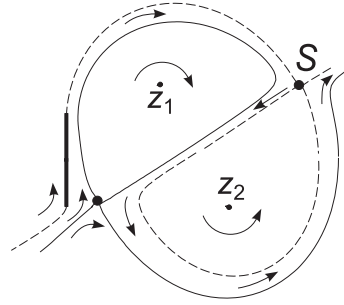


FIGURE 5. Schematic of the flow pattern of figure 4, case **B**.

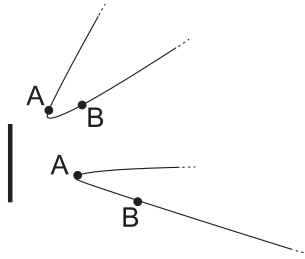


FIGURE 6. Equilibrium manifold for  $\alpha = 30^\circ$ . Points **A**, **B** are relevant to figure 4.

that take place on the edges when the Kutta condition is not satisfied. This yields the following statement:

*If the Kutta condition is satisfied on both edges, the suction contributions are zero and the force  $L$  is orthogonal to the plate. As a consequence, it can only be  $L = 0$  and, according to eq. (3.1),  $\gamma_0 = 0$ .*

Saffman & Sheffield (1977) found that for a single standing vortex ( $N=1$ ) at any incidence there is no equilibrium configuration that satisfies the Kutta condition at both edges. This result is confirmed by inspection of eqs. (2.6) which for  $N = 1$ ,  $\gamma_0 = 0$  and for any value of the vortex location  $\zeta_1$ , becomes a set of two incompatible linear equations for the single unknown  $\gamma_1$ .

The degree of freedom seemingly lost because of the constraint  $\gamma_0 = 0$ , is recovered

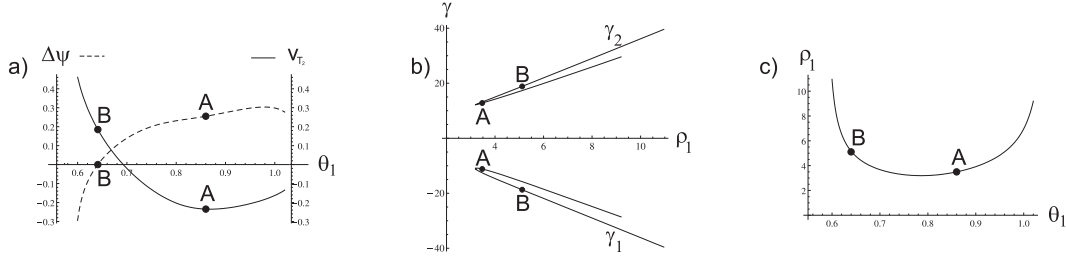


FIGURE 7. Angle of attack  $\alpha = 30^\circ$ ; a):  $\Delta\psi$  and  $v_{T_2}$  versus  $\vartheta_1$ ; b) vortex circulations  $\gamma_1$  and  $\gamma_2$  versus  $\rho_1$ ; c):  $\rho_1$  versus  $\vartheta_1$ . Label **A** and **B** refer to figure 4.

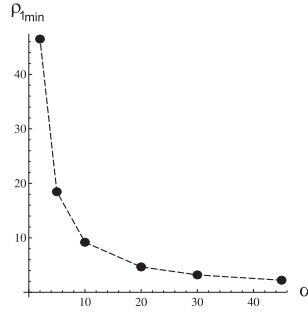


FIGURE 8. Minimum  $\rho_1$  versus angle of attack  $\alpha$ .

considering that for a flat plate the vortex equilibrium equations ( $M_j = 0$ ) and the Kutta conditions are not independent. In any flow configuration, whether or not in equilibrium, when  $\gamma_0 = 0$ , eq. (3.1) yields  $F = 0$ , that is,  $L = -\sum^N M_j$ . When the Kutta conditions are satisfied  $L$  is orthogonal to the plate. For a plate located on the imaginary axis,  $L_y = 0$ , that is  $\sum^N M_{j_y} = 0$ . The latter is a relationship between the Magnus forces which results from the fulfillment of the Kutta conditions.

Here we study the case of two vortices ( $N = 2$ ). Let the plate be placed on the imaginary axis by setting  $b = 0$  on the mapping (2.5), and let the flow be normalized by assuming the velocity at infinity  $q_\infty$  as reference velocity and the half-length of the plate as reference length. Once  $\gamma_0$  is set to zero, for a given angle of attack  $\alpha$  the flow depends on six parameters, namely  $\gamma_1, \gamma_2, \rho_1, \vartheta_1, \rho_2, \vartheta_2$ , where

$$\zeta_1 = \rho_1 e^{i\vartheta_1}, \quad \zeta_2 = \rho_2 e^{i\vartheta_2}$$

are the vortex locations on the  $\zeta$ -plane. The equilibrium configurations are solutions of the system of five independent equations which express fulfillment of the Kutta conditions and vortex equilibrium. In fact, in addition to the two Kutta conditions (2.6), the vortex equilibrium can be expressed in terms of zero Magnus forces, that is,  $M_1 = M_2 = 0$ . Since, as stated above, the fulfillment of the Kutta condition implies  $\text{Im}(M_1) = -\text{Im}(M_2)$ , the system can be closed by adding to (2.6) the three real equations

$$\text{Re}(M_1) = 0, \quad \text{Re}(M_2) = 0, \quad \text{Im}(M_1) = 0. \quad (3.2)$$

which are sufficient to ensure vortex equilibrium.

#### 4. Examples

According to the above analysis, for given far-field boundary conditions the system (2.6),(3.2) has one degree of freedom, which can be expressed by the free selection of

one of the six parameters  $\gamma_1, \gamma_2, \rho_1, \vartheta_1, \rho_2, \vartheta_2$ . In the following examples we will select either  $\rho_1$  or  $\vartheta_1$ . Equilibrium configurations have been obtained by means of the Newton method for different values of the angle of attack  $\alpha$ . Two numerical procedures, based on home-made FORTRAN codes and on the Mathematica (2012) software, have been used to cross check the results.

An example of solution is shown in figure 4, where streamline patterns are presented for  $\alpha = 30^\circ$  and for two values of the parameter  $\vartheta_1$ , that is  $\vartheta_1 = 0.86$  (case **A**) and  $\vartheta_1 = 0.64$  (case **B**). Figure 5 shows a schematic of the streamline pattern of case **B**. The locus of equilibrium locations for  $\alpha = 30^\circ$  is shown in figure 6 for the range  $0.60 \leq \vartheta_1 \leq 1.02$ . The patterns for case **A** and **B** are topologically different. The pattern **A** is typical of a flow past a bluff body which separates at both edges, while in **B** the lower edge acts as a leading edge with a smoothly approaching flow. In case **A** the Kutta condition plays its proper role of inviscid asymptotic model for viscous separation on a sharp edge, while in **B** it assures smoothness to an incoming flow in a less physically-grounded way.

The topology of the streamline pattern of case **A** is the same as for the schematic shown in figure 3: the separating streamlines do not join up at the stagnation point  $S$  and, as a consequence, do not bound a closed wake. As in Elcrat *et al.* (2014), the lack of wake closure can be detected by the difference between the stream-function value at the stagnation point  $S$  and at the plate  $\Delta\psi = \psi_S - \psi_0$ . The case **B** has been obtained by choosing the value of the free parameter  $\vartheta_1$  such that  $\Delta\psi = 0$  but, as said above, the flow pattern has no longer the topology of a wake past a bluff body. The nonexistence of a closed-wake solution for  $\alpha = 30^\circ$  can also be inferred from figure 7a, where the  $y$ -component of the flow velocity at the lower edge,  $v_{T_2}$ , and  $\Delta\psi$  are plotted versus  $\vartheta_1$ . The “bluff-body regime”, that is, the flow that separates at the edges, corresponds to the range with  $v_{T_2} < 0$ ; as shown by figure 7a, in that range  $\Delta\psi \neq 0$ . The flow velocity  $v_{T_2}$  at the lower edge has been computed by the equation

$$v_{T_2} = -\text{Im} \left( \lim_{\zeta \rightarrow -i} \frac{dw/d\zeta}{dz/d\zeta} \right) = \text{Im} \left( \frac{d^2w}{d\zeta^2} \zeta^3 \right)_{\zeta=-i}.$$

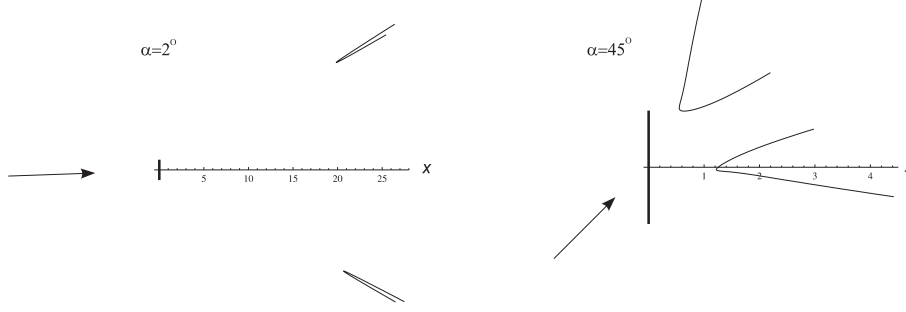
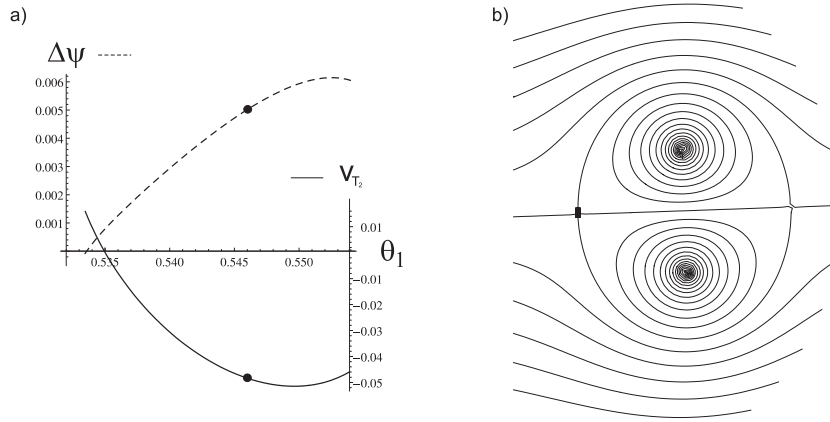
Figure 7b shows the vortex strengths  $\gamma_1, \gamma_2$  as functions of the parameter  $\rho_1$  along the equilibrium manifold and illustrates how the vortex circulations increase with the distance from the plate.

In Figure 7c, the distance  $\rho_1$  of the upper vortex from the origin of the  $\zeta$ -plane has been plotted versus  $\vartheta_1$ . It shows that there is a minimum value  $\rho_{1_{min}} = 3.1926$  below which our numerical procedure has been unable to find other equilibrium configurations.

In addition to  $\alpha = 30^\circ$ , we tested other angles of attack, namely:  $\alpha = 2^\circ, 5^\circ, 10^\circ, 20^\circ, 45^\circ$ . For all of these angles of attack the flow features are qualitatively the same as figures 4 and 7 pertinent to  $\alpha = 30^\circ$ .

In figure 8  $\rho_{1_{min}}$  is plotted versus  $\alpha$ . The results suggest that for any angle of attack  $\alpha$  there exists a minimum value  $\rho_{1_{min}}$  which tends to infinity as  $\alpha$  tends towards zero. This behavior confirms the result that for an orthogonal flat plate there exists no standing vortex pair which satisfies the Kutta conditions at the edges (Smith & Clark (1975)).

The tendency of  $\rho_{1_{min}}$  to infinity as  $\alpha$  tends to zero is confirmed by figure 9, where the equilibrium manifold for an almost orthogonal plate ( $\alpha = 2^\circ$ ) is compared to the manifold corresponding to  $\alpha = 45^\circ$ . An interesting outcome of the figure is that the equilibrium manifold tends to be symmetric as  $\alpha$  tends to zero. In their non existence proof, Smith & Clark (1975) considered the flow configuration as symmetric. The above analysis of the degrees of freedom of the flow seems to indicate that asymmetric solutions might in fact exist as, for instance, in the case of a flow past a circular cylinder (e.g., Iosilevskii &

FIGURE 9. Equilibrium manifold for  $\alpha = 2^\circ$  and for  $\alpha = 45^\circ$ .FIGURE 10. a):  $\Delta\psi$  and  $v_{T_2}$  versus  $\vartheta_1$  for  $\alpha = 2^\circ$ . The dots refer to  $\rho_1 = \rho_{1_{min}}$ . b): streamlines for  $\alpha = 2^\circ$ ,  $\rho_1 = \rho_{1_{min}} = 46.47$ ,  $\vartheta_1 = 0.545$ ,  $\rho_2 = 47.18$ ,  $\gamma_1 = -147.14$ ,  $\gamma_2 = 147.15$ .

Seginer (1994), Elcrat *et al.* (2014)). Our results suggest otherwise: asymmetric solutions are unlikely to exist as they symmetrize as  $\alpha$  tends to zero, and thus there is no solution for  $\alpha = 0$ .

Figure 10a for  $\alpha = 2^\circ$  shows that the wake closure behavior for  $\alpha = 2^\circ$  is similar to the behavior shown by figure 7a for  $\alpha = 30^\circ$ , that is, in the bluff-body regime ( $v_{T_2} < 0$ ), the wake never closes ( $\Delta\psi \neq 0$ ). We have verified this behavior also for the other tested angles of attack  $\alpha$ .

Figure 10b shows the streamline pattern for  $\rho_1 = \rho_{1_{min}}$ . The corresponding values of  $\Delta\psi$  and  $v_{T_2}$  are marked by dots in figure 10a. The lack of wake closure is not visible at the scale of the figure and the pattern appears similar to that of a free vortex pair. Indeed, if the minimum vortex distance from the plate ( $|z_1|_{min}$ ) is selected as reference length instead of the half-plate length, the figure suggests that as  $\alpha \rightarrow 0$  the plate vanishes into the front stagnation point of a vortex-pair flow.

## 5. Linear stability

In order to study the stability of the detected equilibria, we rewrite eqs. (2.3) as

$$\gamma_j \dot{z}_j = \gamma_j \dot{x}_j - i \gamma_j \dot{y}_j = \frac{\partial K}{\partial y_j} + i \frac{\partial K}{\partial x_j} \quad (5.1)$$

where the Kirchhoff-Routh path function  $K(x_j, y_j)$ , with  $j = 1, 2$ , has been introduced (see, for instance Saffman (1992)). Eq. (5.1) has the form of a two degree of freedom

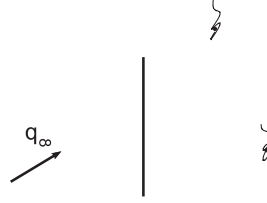


FIGURE 11. Vortex trajectories resulting from a perturbation of the equilibrium configuration **A** of figure 4 ( $\alpha = 30^\circ$ ,  $\vartheta_1 = 0.86$ ).

Hamiltonian system with  $K$  being the Hamiltonian and  $(\sqrt{|\gamma_j| \text{sgn}(\gamma_j)} x_j, \sqrt{|\gamma_j| \text{sgn}(\gamma_j)} y_j)$  the canonical variables. An exhaustive treatment of point-vortex Hamiltonian dynamics has been provided by Newton (2000), more recent developments have been given by Crowdy & Marshall (2005), Zannetti (2006), Vasconcelos *et al.* (2011).

Let  $H$  be the Hamiltonian of the vortex system on the transformed  $\zeta$ -plane. Lin (1941) has shown that  $K$  can be derived from  $H$  according to the relationship

$$K = H + \frac{1}{4\pi} \sum_{j=1}^2 \gamma_j^2 \log \left| \frac{dz_j}{d\zeta_j} \right|. \quad (5.2)$$

where

$$H = \sum_{j=1}^2 \gamma_j \left[ Q_\infty (\eta_j \cos \beta - \xi_j \sin \beta) \left( 1 - \frac{1}{\xi_j^2 + \eta_j^2} \right) + \frac{\gamma_j}{4\pi} \log(\xi_j^2 + \eta_j^2 - 1) \right] - \frac{\gamma_1 \gamma_2}{4\pi} \log \frac{(\xi_1 - \xi_2)^2 + (\eta_1 - \eta_2)^2}{(\xi_1 \xi_2 + \eta_1 \eta_2 - 1)^2 + (\xi_1 \eta_2 - \xi_2 \eta_1)^2},$$

with  $\xi + i\eta = \zeta$ .

Following Zannetti & Franzese (1994), it is convenient to avoid the inversion of the mapping  $z = f(\zeta)$  and to express  $K$  as an explicit function of  $(\xi_j, \eta_j)$ . Equation (5.1) then becomes

$$\gamma_j \dot{\tilde{\zeta}}_j = \gamma_j \dot{\xi}_j - i \gamma_j \dot{\eta}_j = \left( \frac{\partial K}{\partial \eta_j} + i \frac{\partial K}{\partial \xi_j} \right) / J_j, \quad (5.3)$$

where the Jacobian  $J_j = |dz_j/d\zeta_j|^2$  and  $j = 1, 2$ .

The linear stability analysis consists in computing the eigenvalues of the stability matrix  $A$  which is associated to the first variation of system (5.3).

The equilibrium perturbation expressed by the first variation consists in a perturbation of the vortex locations while keeping the vortex circulations unaltered. In so doing, the Kutta condition is violated by the perturbation and, from a physical point of view, vortex shedding is expected to be triggered at the plate edges. For the sake of simplicity and as argued by Cai *et al.* (2003), this effect is here neglected.

As a consequence of the Hamiltonian character of system (5.3), the eigenvalues  $\lambda$  of  $A$  can only come in real pairs ( $\lambda = \pm a$ ,  $a \in \mathbb{R}$ ), imaginary pairs ( $\lambda = \pm i b$ ,  $b \in \mathbb{R}$ ) and complex quadruplets ( $\lambda = \pm a \pm i b$ ,  $a, b \in \mathbb{R}$ ) (see Arnold (1991)). Indeed, the quartic characteristic equation expressing the eigenvalues is biquadratic for any two degree of freedom Hamiltonian system; by applying the Cayley-Hamilton theorem (see Gantmacher (1966)), it results:

$$\lambda^4 - \frac{1}{2} \text{tr}(AA) \lambda^2 + \det(A) = 0. \quad (5.4)$$

Along the above detected equilibrium manifolds, eq. (5.4) yields two real and two

imaginary pairs of eigenvalues  $\lambda$ . Since there is a real positive eigenvalue, all the detected equilibrium configurations are unstable. Note that the absolute values of the real eigenvalues are rather small. For instance, the eigenvalues pertinent to the configurations labeled **A** and **B** in figure 6 are  $\lambda_{1,2} = \pm i 0.27$ ,  $\lambda_{3,4} = \pm 3.28 \times 10^{-5}$  and  $\lambda_{1,2} = \pm i 0.095$ ,  $\lambda_{3,4} = \pm 1.57 \times 10^{-4}$ , respectively. This behavior is typical of the straight geometry of the plate. For instance, the eigenvalues pertinent to the equilibrium configurations past the circular arc shown in figures 2a and 2b) are  $\lambda_{1,2} = \pm i 0.87$ ,  $\lambda_{3,4} = \pm 0.66$  and  $\lambda_{1,2} = \pm i 0.77$ ,  $\lambda_{3,4} = \pm 0.59$  respectively, hence much larger real eigenvalues than for the straight flat plate. This fact can be explained by the fact that the real roots of eq. (5.4)

$$\lambda_{3,4}^2 = \text{tr}(AA)/4 + \sqrt{\text{tr}(AA)^2/16 - \det(A)}$$

( $\text{tr}(AA) < 0$ ,  $\det(A) < 0$ ) are nonzero because of the frozen vortex circulation assumption, which determines a small, non-zero value of  $\det(A)$ . Indeed, if the intensities of the perturbed vortices were adjusted to satisfy the Kutta condition at the edges, the rank of  $A$  would drop to 3 as a consequence of the relationship  $\text{Im}(M_1) = -\text{Im}(M_2)$  presented in sec. 3, which yields  $\delta \dot{x}_1 = -\gamma_2/\gamma_1 \delta \dot{x}_2$ , and  $\det(A)$  would be zero.

A numerical evidence of the equilibrium instability is illustrated in figure 11, which shows the initial part of the vortex trajectories following a small perturbation of the configuration **A** of figure 6.

## 6. Concluding remarks

The regularity of the steady flow past a flat plate at incidence can be achieved by a minimum of two vortices which stand in equilibrium and satisfy the Kutta conditions at the plate edges.

There is a locus of such vortex pairs for any angle of attack  $\alpha$ . The minimum distance of the vortex pair from the plate depends on the angle of attack  $|\alpha|$  and tends to infinity as  $|\alpha| \rightarrow 0$ , that is, for a plate orthogonal to the flow. This result is consistent with the Smith & Clark (1975) proof of nonexistence of symmetric equilibrium configurations for orthogonal plates and suggests that asymmetric equilibrium configurations do not exist either.

For the flat geometry, the regularity of flows with any number  $N \geq 2$  of standing vortices implies that the force  $L$  acting on the plate is zero. This result applies to any regular inviscid flow field with a compact support for vorticity. For instance, it applies to the growing vortex patches which can be obtained by desingularizing the point vortices (as in Elcrat *et al.* (2000)).

In the bluff-body regime, that is, for a flow separating at both edges, let the wake be defined as the region bounded by the separating streamlines. In the range  $2^\circ \leq \alpha \leq 45^\circ$  the wake is not closed. This suggests an infinite wake as  $\text{Re} \rightarrow \infty$ . In this case the vorticity support is not compact and the force acting on the plate can be different from zero.

Linear stability analysis shows that the detected equilibria are unstable.

## 7. Acknowledgment

The subject of this paper was suggested to the authors by the late Prof. Viacheslav Meleshko shortly before his untimely passing. We dedicate this work to his memory.

Moreover, we are grateful to Dr. Pasquale Franzese (Ecology and Environment, inc.), Prof. Angelo Iollo (Université Bordeaux 1) and Prof. Ken Miller (Wichita State University) for insightful discussions and their suggestions.

## REFERENCES

- ARNOLD, V. I. 1991 *Mathematical methods of classical mechanics*. Springer.
- BATCHELOR, G. K. 1956 A proposal concerning laminar wakes behind bluff bodies at large Reynolds number. *J. Fluid Mech.* **1**, 388–398.
- CAI, J., LIU, F. & LUO, S. 2003 Stability of symmetric vortices in two dimensions and over three-dimensional slender conical bodies. *J. Fluid Mech.* **480**, 65–94.
- CLEMENTS, R. R. 1973 An inviscid model of two-dimensional vortex shedding. *J. Fluid Mech.* **57**, 321–336.
- CROWDY, D. G. & MARSHALL, J. S. 2005 Analytical formulae of the Kirchhoff-Routh path function in multiply connected domains. *Proc. R. Soc. A* **461** n.2060, 2477–2501.
- ELCRAT, A., FERLAUTO, M. & ZANNETTI, L. 2014 Models for inviscid wakes past bluff bodies. *Fluid Dyn. Res.* **46**, 031407.
- ELCRAT, A., FORNEBERG, B., HORN, M. & MILLER, K. 2000 Some steady vortex flows past a circular cylinder. *J. Fluid Mech.* **409**, 13–27.
- GALLIZIO, F., IOLLO, A., PROTAS, B. & ZANNETTI, L. 2010 On continuation of inviscid vortex patches. *Physica D* **239**, 190–201.
- GANTMACHER, F. R. 1966 *Théorie des matrices*. Dunod.
- IOSILEVSKII, G. & SEGNER, A. 1994 Asymmetric vortex pair in the wake of a circular cylinder. *AIAA J.* **32**, 1999–2003.
- JOUKOWSKII, N. E. 1907 On annexed bounded vortices. *Trudy Otd. Fiz. Nauk. Mosk. Obshch. Lyub. Estest. Antr. Etn.* **13**, N 2, 12–25 (in russian).
- KATZ, J. & PLOTKIN, A. 2001 *Low-speed aerodynamics*. Cambridge University Press.
- LIN, C. C. 1941 On the motion of vortices in two dimensions-I Existence of the Kirchhoff-Routh function, -II Some further investigations on the Kirchhoff-Routh function. *Proc. Nat. Acad. Sci. USA* **27**, 570–577.
- LUGT, H. J. 1985 Vortex flow and maximum principles. *Am. J. Phys.* **53** (7), 649–653.
- MATHEMATICA 2012 *Mathematica, version 9.0*. Wolfram Research, Inc. Champaign, IL.
- MELESHKO, V. V. & AREF, H. 2007 A bibliography of vortex dynamics 1858-1956. *Adv. Appl. Mech.* **41**.
- NEWTON, P. K. 2000 *The N-vortex problem*. Springer.
- SAFFMAN, P. G. 1992 *Vortex Dynamics*. Cambridge University Press.
- SAFFMAN, P. G. & SHEFFIELD, J. S. 1977 Flow over a wing with an attached free vortex. *Stud. Appl. Math.* **57**, 107–117.
- SMITH, J. H. B. & CLARK, R. W. 1975 Nonexistence of stationary vortices behind a two-dimensional normal plate. *AIAA J.* **13** n. 8, 1114–1115.
- VASCONCELOS, G. L., MOURA, N. M. & SCHAKEL, A. M. J. 2011 Vortex motion around a circular cylinder. *Phys. Fluids* **23**, 123601.
- ZANNETTI, L. 2006 Vortex equilibrium in the flow past bluff bodies. *J. Fluid Mech.* **562**, 151–171.
- ZANNETTI, L. & FRANZESE, P. 1994 The non-integrability of the restricted problem of two vortices in closed domains. *Phys. D* **76**, 99–109.